

continued>

Prices

For the latest prices go to http://www.metalbulletin.com/My-price-book.html

NEW YORK FUTURES			
	Price	Change [†]	Assessed
Comex: Copper high grade cents/lb			
Settlement	290.85	1.39%	▲ 04 Apr 19
Open interest	250,365	-0.12%	▼ 03 Apr 19
Stocks (short ton)	41,425	-6.76%	▼ 03 Apr 19
Comex: Gold \$/troy oz			
Settlement	1,289	-0.06%	▼ 04 Apr 19
Open interest	440,260	-12.78%	▼ 03 Apr 19
Stocks (troy oz)	8,038,505	0.05%	▲ 03 Apr 19
Nymex: Palladium \$/troy oz			
Settlement	1,332.30	1.73%	▲ 04 Apr 19
Stocks (troy oz)	42,583	0%	03 Apr 19
Nymex: Platinum \$/troy oz			
Settlement	900	7.37%	▲ 04 Apr 19
Stocks (troy oz)	175,195	1.57%	▲ 03 Apr 19
Comex: Silver cents/troy oz			
Settlement	1,504.10	0.8%	▲ 04 Apr 19
Open interest	201,229	3.68%	▲ 03 Apr 19
SHANGHAIFUTURES			
	Price	Change [†]	Assessed
Aluminium yuan/tonne	13,760	0.92%	▲ 04 Apr 19
Copper yuan/tonne	49,410	2.1.70	▲ 04 Apr 19
Nickel cathode yuan/tonne	102,800	2.8%	▲ 04 Apr 19
Tin ingot yuan/tonne	147,880	0%	04 Apr 19
Zinc yuan/tonne	23,210	2.36%	▲ 04 Apr 19
Steel rebar month 1 yuan/tonne	3,841	3.22%	▲ 04 Apr 19
Steel rebar month 2 yuan/tonne	3,877		▲ 04 Apr 19
Steel rebar month 3 yuan/tonne	3,809	5.34%	▲ 04 Apr 19
Weekly stocks deliverable			
Aluminium (tonnes)	734,990	0.0170	▼ 29 Mar 19
Copper (tonnes)	261,412		▲ 29 Mar 19
Nickel cathode (tonnes)	10,922	-0.2 /0	▼ 29 Mar 19
Tin ingot (tonnes)	8,175	-2.89%	▼ 29 Mar 19
Zinc (tonnes)	109,804	-5.32%	▼ 29 Mar 19
Steel rebar (tonnes)	18,038	-52.93%	▼ 29 Mar 19

DAILY METALAND STEEL

London forward LME settlement prices. All prices per tonne, unless otherwise stated, in LME warehouse, EU duty, if any paid for buyers account

	Price	Change [†]	Assessed
Aluminium high grade \$			
Cash official	1,863-1,864	-1.91%	▼ 05 Apr 19
Cash unofficial	1,871-1,873	-0.79%	▼ 04 Apr 19
3 months official	1,886-1,886.5	-1.42%	▼ 05 Apr 19
3 months unofficial	1,895-1,897	-0.37%	▼ 04 Apr 19
LME Tapo notional average price (NAP)	1,870.75	-0.01%	▼ 04 Apr 19
LME stocks (tonnes)	1,104,525	-2.18%	▼ 04 Apr 19
Aluminium alloy (A380.1/DIN/D12S) \$			
LME cash official	1,375-1,385	0.36%	▲ 05 Apr 19
LME cash unofficial	1,365-1,375	-2.84%	▼ 04 Apr 19
LME 3 months official	1,400-1,410	0%	05 Apr 19
LME 3 months unofficial	1,390-1,400	-2.79%	▼ 04 Apr 19
LME stocks (tonnes)	9,200	0%	04 Apr 19

LME cash unofficial LME 3 months official LME 3 months unofficial LME stocks (tonnes) Copper grade A \$	1,330-1,340 1,329-1,339 1,360-1,370 1,360-1,370	-7.93% -9.44% -8.08%	*	05 Apr 19 04 Apr 19
LME cash official LME cash unofficial LME 3 months official LME 3 months unofficial LME stocks (tonnes) Copper grade A \$	1,329-1,339 1,360-1,370	-9.44%	•	
LME cash unofficial LME 3 months official LME 3 months unofficial LME stocks (tonnes) Copper grade A \$	1,329-1,339 1,360-1,370	-9.44%	•	
LME 3 months unofficial LME stocks (tonnes) Copper grade A \$	1,360-1,370		_	
LME 3 months unofficial LME stocks (tonnes) Copper grade A \$				05 Apr 19
LME stocks (tonnes) Copper grade A \$		-9.3%	▼	04 Apr 19
Copper grade A \$	116,640	-0.48%	▼	04 Apr 19
•	,			
LME cash official	6,418-6,419	-1.02%	•	05 Apr 19
LME cash unofficial	6,428.5-6,430.5	1.04%	<u> </u>	04 Apr 19
LME 3 months official	6,432-6,434	-0.68%	-	05 Apr 19
LME 3 months unofficial	6,442-6,444	1.34%		04 Apr 19
LME Tapo notional average price (NAP)	6,464	0.23%	$\bar{\blacksquare}$	04 Apr 19
LME stocks (tonnes)	198,300	17.67%	_	04 Apr 19
Lead \$	100,000	17.0770	_	01710110
LME cash official	1,971-1,973	-2.46%	•	05 Apr 19
LME cash unofficial	1,980.5-1,982.5	-0.92%	Ť	03 Apr 19
LME 3 months official	1,992.5-1,993	-1.94%	Ť	05 Apr 19
LME 3 months unofficial	2,000-2,002	-0.74%	Ť	04 Apr 19
		-0.74%	Ť	
LME stocks (tonnes)	78,725	-0.00/0	•	04 Apr 19
Nickel \$	40,000,40,000	0.500/		054 40
LME cash official	13,080-13,090	0.56%		05 Apr 19
LME cash unofficial	12,945-12,970	1.38%	<u> </u>	04 Apr 19
LME 3 months official	13,175-13,200	0.53%		05 Apr 19
LME 3 months unofficial	13,025-13,050	1.36%	_	04 Apr 19
LME stocks (tonnes)	180,552	-1.11%		04 Apr 19
Tin\$			_	
LME cash official	21,275-21,280	-1.32%		05 Apr 19
LME cash unofficial	21,165-21,215	-1.1%	_	04 Apr 19
LME 3 months official	21,100-21,150	-1.4%		05 Apr 19
LME 3 months unofficial	21,025-21,075	-1.52%		04 Apr 19
LME stocks (tonnes)	920	-8%		04 Apr 19
Zinc special high grade \$				
LME cash official	2,968-2,969	-1.03%	▼	05 Apr 19
LME cash unofficial	2,970.5-2,972.5	1.16%	A	04 Apr 19
LME 3 months official	2,907.5-2,908.5	-0.26%	▼	05 Apr 19
LME 3 months unofficial	2,897-2,899	0.84%	A	04 Apr 19
LME stocks (tonnes)	50,425	-3.63%	▼	04 Apr 19
Cobalt min 99.3%				
LME cash official	32,000-33,000	8.51%	A	05 Apr 19
LME 3 months official	32,000-33,000	8.51%	A	05 Apr 19
LME stocks (tonnes)	927	-3.94%	▼	04 Apr 19
Gold \$/troy oz				
London morning	1,291.60	-1.17%	▼	04 Apr 19
London afternoon	1,283.15	-0.93%	•	04 Apr 19
Handy/Harman	1,283.15	-0.93%	•	04 Apr 19
Silver per troy oz				
London spot pence	1,148	-0.86%	▼	04 Apr 19
London spot cents	1,508.5	-0.72%	T	04 Apr 19
Handy/Harman	1,509.80	0.12%	<u> </u>	04 Apr 19
Palladium \$/troy oz				
London morning	1,406	-1.68%	▼	04 Apr 19
London afternoon	1,367	1.11%		04 Apr 19
	1,007	1.11/0	_	0+Api 13
Platinum \$/troy oz	882	2 80/		04 Apr 10
London morning		2.8%	_	04 Apr 19
London afternoon	882	4.88%	_	04 Apr 19

 $\dagger_{week\text{-}on\text{-}week}\,\text{change}$





continued >

	Price	Change		Assessed	MB BASE METAL PREMIUMS				
Kuala Lumpur tin market					All prices \$/tonne unless otherwise stated				
Tin \$/tonne	21,180	-0.8%	▼	05 Apr 19	*MB Copyright				
ICDX						Price	Change [†]		Assessed
Tin PB300 settlement price \$/tonne	21,550	1.17%	A	02 Apr 19	Copper		•		
Tin PB300 volume, tonnes	64	-69.38%	▼	02 Apr 19	Annual premium 8mm wire rod, cif Nhava Sheva, \$/tonne	130-175*	-12.86%	•	07 Sep 18
RAND FIXING PRICES					Rotterdam, Grade A, cathode, cif,				
Rand fixing prices per tonne for London Metal E	Exchange trade				\$/tonne	38.0-50.0*	0%		02 Apr 19
	Price	Change [†]		Assessed	Germany, Grade A, cathode, delivered, \$/tonne	80.0-95.0*	-2.78%	•	02 Apr 19
Copper	90,828.85	-4.04%	▼	05 Apr 19	North European warrants, Grade A	00.0 00.0	2.1.070		02710110
Aluminium	26,375.60	-4.89%	▼	05 Apr 19	cathode, in-warehouse, \$/tonne	10.0-20.0*	-14.29%	▼	03 Apr 19
Lead	27,917.95	-5.4%	▼	05 Apr 19	South European warrants, Grade A			_	
Zinc	42,011.35	-4.05%	•	05 Apr 19	cathode, in-warehouse, \$/tonne	10.0-20.0*	-14.29%	_	03 Apr 19
Nickel	185,223.5	-2.49%	_	05 Apr 19	Leghorn, copper low-high premium, Grade A, cathode, cif, \$/tonne	50.0-60.0*	-4.35%	•	02 Apr 19
Tin	301,112	-4.38%	▼	05 Apr 19	Japan, copper, Grade A, cathode,	00.0 00.0	1.0070		027tp1 10
					cif, \$/tonne	65.0-70.0*	-6.9%	▼	02 Apr 19
EXCHANGE RATES					South Korea, copper low-high				
	Price	Change [†]		Assessed	premium, Grade A, cathode, cif, \$/tonne	55.0-75.0*	0%		02 Apr 19
LME settlement conversion rates					Southeast Asian warrants, Grade A cathode, in-warehouse, \$/tonne	10.0-20.0*	-14.29%	•	03 Apr 19
\$/£	1.3067	-0.2%	▼	05 Apr 19	East Asian warrants. Grade A	10.0 20.0	11.2070		00/hpi 13
\$/¥	111.4100	0.81%	A	04 Apr 19	cathode, in-warehouse, \$ per tonne	10.0-20.0*	-14.29%	▼	03 Apr 19
\$/€	1.1226	-0.05%	▼	05 Apr 19	Southeast Asia, Grade A cathode,				
Closing rates, midpoint					cif, \$ per tonne	65.0-70.0*	-3.57%	▼	02 Apr 19
\$/£	1.3080	-0.05%	▼	04 Apr 19	Shanghai, copper low-high premium, Grade A, cathode, in-warehouse, \$/tonne	42.0-65.0*	-2.73%	•	05 Apr 19
\$/¥	111.5700	0.92%	A	04 Apr 19	Shanghai, copper low-high premium,	42.0-05.0	-2.13/0		03Api 13
\$/€	1.1217	-0.16%	▼	04 Apr 19	Grade A, cathode, cif, \$/tonne	42.0-68.0*	-1.79%	▼	05 Apr 19
£/€	1.1661	0.11%	A	04 Apr 19	Shanghai, copper cif ER, premium,				
\$/CNY	6.7185	-0.16%	▼	04 Apr 19	Grade A, cathode, \$/tonne	54.0-68.0*	0%		05 Apr 19
					Shanghai, copper cif SX-EW, premium,	40.0.54.0*	40/	•	05.440
BASE METALS ARBITRAGE					Grade A, cathode, \$/tonne Shanghai, copper bonded in-warehouse,	42.0-54.0*	-4%	_	05 Apr 19
	Price	Change [†]		Assessed	SX-EW, premium, Grade A, cathode, \$/tonne	42.0-47.0*	-6.32%	▼	05 Apr 19
Aluminium		g-			Shanghai, copper bonded in-warehouse,				
Import arbitrage, \$/tonne	-239.43*	-18.55%	•	04 Apr 19	ER, premium, Grade A, cathode, \$/tonne	47.0-65.0*	-2.61%	▼	05 Apr 19
Import arbitrage, yuan/tonne	-1,611.32*	-18.73%	<u> </u>	04 Apr 19	Taiwan, Grade A cathode, cif, \$ per tonne	65.0-75.0*	-2.1%	▼	02 Apr 19
Import arbitrage, cfr Owensboro-	.,,,,,,,,,			V 11 P 11	United States warrants, Grade A cathode, \$/tonne	5.0-15.0*	0%		03 Apr 19
origin LME Warehouses, Busan, \$/tonne	265.86*	-4.49%	▼	03 Apr 19	Copper Cathode, Grade 1 premium,	5.0-15.0	U 70		03 Apr 19
Import arbitrage, cfr Owensboro-	070.04*	70/	_	00.4 40	Delivered Domestic US, US cents/pound	7.0-7.8*	0%		02 Apr 19
origin LME Warehouses, Johor, \$/tonne	273.01*	-7%	•	03 Apr 19	Copper Cathode, Grade 1 premium,				· ·
Import arbitrage, cfr Owensboro- origin LME Warehouses, Port Klang, \$/tonne	273.01*	-7%	▼	03 Apr 19	Delivered Domestic US, \$/tonne	154.3-170.9*	0%		02 Apr 19
Import arbitrage, cfr Owensboro -		.,,,			Aluminium				
origin LME Warehouses, Singapore, \$/tonne	258.16*	-7.46%	▼	03 Apr 19	Aluminium P1020A, in-warehouse				
Copper					Rotterdam duty-unpaid, spot low-high, \$/tonne	87.0-97.0*	2.22%	•	05 Apr 19
Import arbitrage, \$/tonne	-85.80*	-38.71%	▼	04 Apr 19	Aluminium P1020A, cif main Korea			_	
Import arbitrage, yuan/tonne	-577.44*	-38.83%	▼	04 Apr 19	ports, spot low-high, \$/tonne	95-115*	0%		02 Apr 19
Nickel					Aluminium P1020A, Southeast Asian				
Import arbitrage, \$/tonne	-55.66*	-84.39%	▼	04 Apr 19	warrants, in-warehouse, \$/tonne	15.0-30.0*	0%		03 Apr 19
Import arbitrage, yuan/tonne	-374.60*	-84.42%	▼	04 Apr 19	Aluminium P1020A, East Asian warrants, in-warehouse, \$/tonne	15.0-30.0*	50%	•	03 Apr 19
Zinc					Aluminium P1020A, cif Shanghai, spot	10.0 00.0	0070	_	00710110
Import arbitrage, \$/tonne	-82.96*	-44.21%	▼	04 Apr 19	low-high, \$/tonne	95.0-105.0*	0%		02 Apr 19
Import arbitrage, yuan/tonne	-558.29*	-44.34%	▼	04 Apr 19	Aluminium P1020A, South Korea, fca,				
					\$/tonne	115.0-135.0*	0%		02 Apr 19
					Aluminium P1020A, Shanghai,	05 0 10F 0*	00/		02 Apr 10
					in-warehouse, \$/tonne Aluminium P1020A, Taiwan, cif,	95.0-105.0*	0%		02 Apr 19
					\$/tonne	100.0-110.0*	0%		02 Apr 19
					Aluminium P1020A, Italy, fca				
					duty-paid, spot, \$/tonne	160.0-175.0*	0%		02 Apr 19
					Aluminium P1020A, Spain, fca	400 0 470 04	00/		004 45
					duty-paid, \$/tonne	160.0-170.0*	0%		02 Apr 19

†week-on-week change



Alveriaine D4000A Turken aif	Price	Change	Assessed
Aluminium P1020A, Turkey, cif duty-unpaid, \$/tonne	80.0-90.0*	0%	02 Apr 19
Aluminium ingot ADC 12 ex-works China, duty-paid, yuan/tonne	14,100-14,300*	0%	03 Apr 19
Aluminium ingot ADC 12 spot, main Japanese ports, \$/tonne	1,660-1,670*	-0.6% ▼	03 Apr 19
Aluminium P1020A, cif main Japanese ports, spot low-high, \$/tonne	105.0-115.0*	2.33%	05 Apr 19
Aluminium P1020A, cif main Japanese ports, quarterly, \$/tonne	105.0-105.0*	25%	25 Mar 19
Aluminium P1020A, in-warehouse Rotterdam duty-paid, spot \$/tonne	140.0-150.0*	1.05%	05 Apr 19
Aluminium 6063 extrusion billet, in-warehouse Rotterdam duty-paid, spot, \$/tonne	350.0-400.0*	-1.32% ▼	05 Apr 19
Aluminium P1020A, free market delivered, cents per pound	103.85-104.10*	-0.89% ▼	04 Apr 19
Aluminium P1020A, duty paid premium, delivered Midwest, cents per pound	19.25-19.5*	1.31%	. 05 Apr 19
Aluminium P1020A, cif Baltimore premium, US cents/lb	5.5-5.75*	0%	02 Apr 19
Aluminium P1020A, US warrants, in-warehouse, \$/tonne	115.0-125.0*	0%	03 Apr 19
Aluminium P1020A, delivered Sao Paulo region, spot, \$/tonne	210.0-230.0*	-2.22% ▼	02 Apr 19
Aluminium P1020A, cif Brazilian main ports duty-unpaid, spot, \$/tonne	165.0-175.0*	0%	02 Apr 19
Aluminium 6063 + 6060 extrusion billet, cif Brazilian main ports, spot (premium over LME cash), \$/tonne	320.0-340.0*	-2.94% ▼	7 29 Mar 19
Aluminium billet, delivered duty-paid North Germany (Ruhr region) over LME 30-day pay, \$/gross tonne	390.0-440.0*	-1.19% ▼	′ 05 Apr 1
Aluminium billet, delivered duty-paid Italy (Brescia area) over LME 60-day pay, \$/gross tonne	390.0-430.0*	-2.38% ▼	05 Apr 19
Aluminium billet, delivered duty-paid Spain over LME 60-day pay, \$/gross tonne	400.0-430.0*	-4.6% ▼	29 Mar 19
Aluminium billet, cif Thailand duty-unpaid over LME cash pay, \$/gross tonne	190.0-210.0*	0%	15 Mar 1
Aluminium billet, cif Japan duty-unpaid over MJP and LME cash pay, \$/gross tonne	140.0-155.0*	0%	18 Jan 19
Aluminium billet, cif Turkey (Marmara region) duty-unpaid over LME cash pay, \$/gross tonne	270.0-300.0*	0%	29 Mar 1
Aluminium foundry alloy premium, delivered duty-paid, Germany, \$/tonne	350.0-370.0*	-5.26% ▼	08 Mar 1
Aluminium foundry alloy premium, delivered duty-paid, Eastern Europe, \$/tonne	360.0-380.0*	0%	08 Mar 19
Aluminium foundry alloy premium, delivered duty-unpaid, US midwest, \$/tonne	14.0-17.0*	-6.06% ▼	08 Mar 1
Aluminium foundry alloy premium, delivered duty-paid cif Turkey, \$/tonne	170.0-180.0*	0%	08 Mar 1
Annual aluminium wheel alloy silicon 7 ingot cif main Japanese ports			
(Yokohama, Osaka, Nagoya) \$/tonne Annual aluminium wheel alloy silicon	120.0-140.0*	15.56%	11 Jan 19
7 ingot cif main South Korean ports (Busan, Gwangyang, Incheon) \$/tonne	95.0-125.0*	22.22%	. 11 Jan 19
Lead North European warrants, min 99.97%			
ingots, in-warehouse, \$/tonne	10.0-15.0*	0%	03 Apr 1
Southeast Asian warrants, min 99.97% ingots, in-warehouse, \$/tonne	15.0-25.0*	0%	03 Apr 1
East Asian warrants, min 99.97% ingots, in-warehouse, \$/tonne	15.0-20.0*	0%	03 Apr 1
Southeast Asia, min 99.97% cif, \$/tonne	65.0-75.0*	0%	02 Apr 1
Southeast Asia, 99.99% cif, \$/tonne	120.0-140.0*	0%	02 Apr 19
Taiwan, 99.97% purity, cif, \$/tonne	40.0-90.0*	0%	02 Apr 19
Taiwan, 99.99% purity, cif, \$/tonne	135.0-145.0*	0%	02 Apr 1

	Price	Change	Assessed
India, 99.97% purity, cif, \$/tonne	35.0-60.0*	0%	02 Apr 19
India, 99.99% purity, cif, \$/tonne	125.0-140.0*	0%	02 Apr 19
South European warrants, 99.97% purity, in-warehouse, \$/tonne	10.0-15.0*	0%	03 Apr 19
US warrants, 99.97% purity, in-warehouse, \$/tonne	20.0-30.0*	0%	03 Apr 19
US lead premium 99.97%, delivered domestic, cents/lb	9-11*	0%	02 Apr 19
US lead premium 99.99%, delivered domestic, cents/lb	11-13*	0%	02 Apr 19
Nickel			
Shanghai, nickel low-high premium, 99.8% purity in-warehouse, \$/tonne	200.0-210.0*	0%	02 Apr 19
Shanghai, nickel low-high premium, 99.8% purity, full plate, cif, \$/tonne	180.0-190.0*	-2.63%	▼ 02 Apr 19
Shanghai, nickel premium, 99.80% purity, briquette, duty-free, cif, \$/tonne	240.0-270.0*	0%	26 Mar 19
Southeast Asian warrants, min 99.80%	240.0-270.0	0 /0	2010101 13
full plates, in-warehouse, \$/tonne	100-170*	0%	03 Apr 19
Southeast Asian warrants, min 99.80% briquettes, in-warehouse, \$/tonne	10-15*	0%	03 Apr 19
East Asian warrants, min 99.80% full plates, in-warehouse, \$/tonne	100-160*	0%	03 Apr 19
East Asian warrants, min 99.80%			
briquettes, in-warehouse, \$/tonne North European warrants, min 99.80%,	10-15*	0%	03 Apr 19
in-warehouse, \$/tonne	100-150*	-28.57%	▼ 03 Apr 19
uncut cathodes premium indicator	190.0-220.0*	0%	02 Apr 19
4x4 cathodes premium indicator	450.0-500.0*	0%	02 Apr 19
briquettes premium indicator	250.0-280.0*	0%	02 Apr 19
Nickel 4x4 cathode premium, delivered consumer works US, US cents per pound	39-45*	0%	02 Apr 19
Nickel briquette premium, delivered consumer works US, US cents per pound	24-28*	-1.89%	▼ 02Apr 19
Tin			
Rotterdam spot premium, 99.9% low lead ingots, in-warehouse \$/tonne	475-525*	-4.76%	▼ 02 Apr 19
Rotterdam spot premium 99.9% ingot, in-warehouse \$/tonne	410-450*	-2.27%	▼ 02 Apr 19
South East Asian warrants, min 99.85% ingots, in-warehouse \$/tonne	15-30*	0%	03 Apr 19
Shanghai spot premium, 99.9% ingots, cif, \$/tonne	230-250*	0%	02 Apr 19
Shanghai spot premium, 99.9% low lead ingots, cif, \$/tonne	320-350*	0%	02 Apr 19
Taiwan spot premium, 99.9% ingots, cif, \$/tonne	200-220*	0%	02 Apr 10
Baltimore premium, 99.85% ASTM grade			02 Apr 19
Aingots, in-warehouse \$/tonne US midwest premium, 99.85% ASTM	525-600*	-4.26%	▼ 02 Apr 19
grade Aingots, delivered \$/tonne	585-665*	-4.65%	▼ 02 Apr 19
Zinc North European warrants, min 99.995%			
SHG ingots, \$/tonne	15.0-20.0*	0%	03 Apr 19
MB EU: Special high grade, fca Rotterdam, \$/tonne	105.0-115.0*	0%	02 Apr 19
Malaysia fca, 99.995%, \$/tonne	125.0-145.0*	0%	02 Apr 19
Southeast Asia cif, 99.995%, \$/tonne	155.0-170.0*	0%	02 Apr 19
Singapore, zinc premium, 99.995% purity, fca \$/tonne	125.0-145.0*	0%	02 Apr 19
Shanghai, zinc low-high premium, 99.995% purity, in-warehouse, \$/tonne	130.0-140.0*	-6.9%	▼ 02 Apr 19
Shanghai 99.995% purity, cif \$/tonne	120.0-130.0*	0%	02 Apr 19
Taiwan 99.995% purity SHG ingots,			7
cif \$/tonne India 99.995% purity, cif duty-unpaid	160.0-170.0*	0%	02 Apr 19
\$/tonne	130.0-150.0*	3.7%	▲ 02 Apr 19
†week-on-week change			continued >



	Price	Change	Assessed
India 99.995% purity, cif duty-paid \$/tonne	235.0-255.0*	0%	02 Apr 19
Antwerp 99.995% purity, duty-paid fca \$/tonne	105.0-115.0*	0%	02 Apr 19
Italy 99.995% purity, duty-paid fca \$/tonne	145.0-155.0*	0%	02 Apr 19
Italy 99.995% purity, delivered duty-paid \$/tonne	185.0-195.0*	0%	02 Apr 19
US warrants 99.995% purity, in-warehouse \$/tonne	5.0-10.0*	0%	03 Apr 19
MB US: Special high grade, cents/lb	8.50-9.50*	0%	03Apr 19
	0.00 0.00		02, 4. 10
BASE METALS			
	Price	Change [†]	Assessed
Alumina			
MB Chinese free market, metallurgical grade, delivered duty-paid, yuan/tonne	2,640.0-2,650.0*	-0.56%	▼ 04 Apr 19
Alumina Index fob Australia	415.75*	-0.19%	▼ 05 Apr 19
Alumina Index fob Brazil	7.73*		28 Mar 19
Alumina Index fob Brazil, inferred Brazil price \$ per dry metric ton	423.48*		05 Apr 19
Aluminium	120.10		00710110
Shanghai bonded aluminium stocks, tonnes	6,000-7,000*	3.17%	▲ 01 Apr 19
Calcined petroleum coke, aluminium anode grade, fob US Gulf Coast, \$/tonne	320-345*	0%	04 Apr 19
Calcined petroleum coke, aluminium anode grade, fob China, \$/tonne	340-350*	0%	04 Apr 19
Aluminium 6063 extrusion conversion margin, exw Germany, \$/tonne	695-700*	0%	04 Apr 19
Aluminium 6063 extrusion conversion margin, exw US Midwest, cents/lb	65-75*	0%	04 Apr 19
Aluminium FRP 1050 sheet conversion margin, exw Germany, \$/tonne	660-665*	0%	04 Apr 19
Aluminium FRP 5052 sheet conversion margin, exw US cents/lb	83-87*	0%	04 Apr 19
Aluminium FRP 5000 sheet conversion margin, exw China, \$/tonne	640-650*	0%	04 Apr 19
Bauxite			
fob Kamsar, Guinea \$/tonne per dmtu	37*	-1.33%	▼ 28 Mar 19
fob Trombetas, Brazil \$/tonne per dmtu	37*	0%	28 Mar 19
Copper & Brass			
Producer premium Aurubis European Grade A cathode			
ex-works \$/tonne	96.0	11.63%	▲ 01 Oct 18
Codelco: Contract Grade A cathode (average)	98.0	11.36%	▲ 26 Sep 18
South Africa: Palabora copper rod 7.90mm, Rand/tonne	106,879.330	6.97%	▲ 29 Mar 19
Blister copper 98-99% spot RC cif China \$ per tonne	160-170*	-5.71%	▼ 29 Mar 19
Blister copper 98-99% annual benchmark RC cif China \$ per tonne	165-180*	0%	28 Feb 18
Copper concentrate Asia-Pacific Index RC import, US cents/lb (twice monthly on 15th and last day of month)	6.67-6.67*	-3.33%	▼ 29 Mar 19
Conner concentrate Asia Pacific			

	Price	Change	Assessed
Nickel			
Nickel pig iron high grade NPI content 10-15% contract price delivered duty-paid China yuan per nickel unit price	1,020-1,040*	0%	02 Apr 19
Nickel pig iron high grade NPI content 10-15% spot price China yuan per nickel unit price	1,030-1,050*	0%	02 Apr 19
Shanghai bonded nickel stocks, tonnes	26,800-33,800*	-0.66% T	
Nickel ore			
Laterite ore with 1.5% nickel content cif China, \$/tonne	30-31*	0%	02 Apr 19
Nickel ore 1.8% basis cif China, 15-20% Fe, water content: 30-35%, Si:Mg ratio less than 2, lot size 50,000 tonnes, \$/tonne	51-53*	0%	02 Apr 19
	51-55	0 70	02Api 19
Nickel sulfate min 21%, max: 22.5%; cobalt 10ppm max, China ex-works, yuan/tonne	24,800-25,300*	0%	02 Apr 19
Lead			
Lead concentrate spot treatment charge (TC) high silver CIF China, \$/tonne	40-60*	-16.67%	7 29 Mar 19
Lead concentrate spot treatment charge (TC) low silver CIF China, \$/tonne	25-40*	30%	29 Mar 19
Lead concentrate (TC) high silver, annual benchmark, \$/tonne	98*	0%	05 Apr 18
Lead concentrate (TC) low silver, annual benchmark, \$/tonne	99*	0%	15 Mar 18
Zinc			
UK: Special high grade, delivered monthly average price £/tonne	2,364*	5.21%	■ 01 Apr 19
Zinc concentrate spot treatment charge (TC) CIF Asia-Pacific \$/tonne	270-305*	23.66%	29 Mar 19
Zinc concentrate spot treatment charge (TC) deliverd North China yuan/tonne	6,500-6,900*	-0.74% T	7 29 Mar 19
Zinc concentrate spot treatment charge (TC) deliverd South China yuan/tonne	6,300-6,600*	4.88%	29 Mar 19
Shanghai bonded zinc stocks, tonnes	83,500-90,500*	5.45%	
Changha bondod zino stocks, tomies	00,000-00,000	J.7J/0	01/Apr 13

 $\dagger_{week\text{-}on\text{-}week}\,\text{change}$

continued >

29 Mar 19

25 Mar 19

-3.33%

66.70-66.70*

563,000-567,000* 5.17%

Copper concentrate Asia-Pacific Index TC import, \$/dmt (twice monthly on 15th and last day of month)

Shanghai bonded copper stocks,

tonnes



PRECIOUS METALS			
	Price	Change [†]	Assessed
Iridium			
MB free market: min 99.9%, \$/troy oz	1 410 1 510*	00/	0E Apr 10
in-warehouse	1,410-1,510*	0%	05 Apr 19
Johnson Matthey base price: (unfab) \$/troy oz (08 hrs)	1,480	0%	05 Apr 19
Englehard base price: \$/troy oz	1,485	0%	04 Apr 19
Palladium			•
European free market: min 99.9%,			
\$/troy oz in-warehouse	1,366-1,378*	-0.29%	▼ 05 Apr 19
Englehard base price: \$/troy oz	1,417	-2.75%	▼ 04 Apr 19
Johnson Matthey base price: (unfab)	4.075	4.700/	— 05.4 · · · · · · · · ·
\$/troy oz (08 hrs)	1,375	-1.79%	▼ 05 Apr 19
Platinum			
European free market: min 99.9%, \$/troy oz in-warehouse	882-905*	5.68%	▲ 05 Apr 19
Englehard base price: \$/troy oz	878	2.09%	▲ 04 Apr 19
Johnson Matthey base price: (unfab)		2.00 /0	<u> </u>
\$/troy oz (08 hrs)	905	6.47%	▲ 05 Apr 19
Rhodium			
European free market: min 99.9%,			
\$/troy oz in-warehouse	2,800-3,050*	-8.95%	▼ 05 Apr 19
Englehard base price: \$/troy oz	3,050	-8.96%	▼ 04 Apr 19
Johnson Matthey base price: (unfab) \$/troy oz (08 hrs)	3,050	-6.15%	▼ 05 Apr 19
Ruthenium	3,030	-0.13/0	▼ 05 Apr 19
European free market: min 99.9%,			
\$/troy oz in-warehouse	235-275*	-1.92%	▼ 05 Apr 19
Englehard base price: \$/troy oz	275	0%	04 Apr 19
Johnson Matthey base price: (unfab)			·
\$/troy oz (08 hrs)	267	-1.11%	▼ 05 Apr 19
MINOR METALS			
Antimony	Price	Change [†]	Assessed
·			
MB free market Regulus, min 99.65%.			
MB free market Regulus, min 99.65%, max Se 50 ppm, max 100 ppm Bi,			
max Se 50 ppm, max 100 ppm Bi, \$/tonne in-warehouse Rotterdam	7,000-7,300*	-2.72%	▼ 05 Apr 19
max Se 50 ppm, max 100 ppm Bi, \$/tonne in-warehouse Rotterdam MMTA Standard Grade II, \$/tonne			
max Se 50 ppm, max 100 ppm Bi, \$/tonne in-warehouse Rotterdam MMTA Standard Grade II, \$/tonne in-warehouse Rotterdam	7,000-7,300* 6,900-7,200*	-2.72% -2.76%	
max Se 50 ppm, max 100 ppm Bi, \$/tonne in-warehouse Rotterdam MMTA Standard Grade II, \$/tonne in-warehouse Rotterdam			▼ 05 Apr 19
max Se 50 ppm, max 100 ppm Bi, \$/tonne in-warehouse Rotterdam MMTA Standard Grade II, \$/tonne in-warehouse Rotterdam MB Chinese free market MMTA Standard	6,900-7,200*	-2.76%	▼ 05 Apr 19
max Se 50 ppm, max 100 ppm Bi, \$/tonne in-warehouse Rotterdam MMTA Standard Grade II, \$/tonne in-warehouse Rotterdam MB Chinese free market MMTA Standard Grade II, delivered duty-paid yuan/tonne	6,900-7,200*	-2.76%	▼ 05Apr 19
max Se 50 ppm, max 100 ppm Bi, \$/tonne in-warehouse Rotterdam MMTA Standard Grade II, \$/tonne in-warehouse Rotterdam MB Chinese free market MMTA Standard Grade II, delivered duty-paid yuan/tonne Arsenic	6,900-7,200* 43,500-45,000*	-2.76%	▼ 05Apr 19
max Se 50 ppm, max 100 ppm Bi, \$/tonne in-warehouse Rotterdam MMTA Standard Grade II, \$/tonne in-warehouse Rotterdam MB Chinese free market MMTA Standard Grade II, delivered duty-paid yuan/tonne Arsenic MB free market \$/lb	6,900-7,200* 43,500-45,000* 1.20-1.5*	-2.76%	▼ 05Apr19 ▼ 03Apr19 29 Mar19
max Se 50 ppm, max 100 ppm Bi, \$/tonne in-warehouse Rotterdam MMTA Standard Grade II, \$/tonne in-warehouse Rotterdam MB Chinese free market MMTA Standard Grade II, delivered duty-paid yuan/tonne Arsenic MB free market \$/lb Bismuth MB free market \$/lb	6,900-7,200* 43,500-45,000*	-2.76% -0.56%	▼ 05Apr19 ▼ 03Apr19 29 Mar19
max Se 50 ppm, max 100 ppm Bi, \$/tonne in-warehouse Rotterdam MMTA Standard Grade II, \$/tonne in-warehouse Rotterdam MB Chinese free market MMTA Standard Grade II, delivered duty-paid yuan/tonne Arsenic MB free market \$/lb Bismuth MB free market \$/lb MB China domestic, min 99.99%,	6,900-7,200* 43,500-45,000* 1.20-1.5*	-2.76% -0.56%	▼ 05Apr 19 ▼ 03Apr 19 29 Mar 19
max Se 50 ppm, max 100 ppm Bi, \$/tonne in-warehouse Rotterdam MMTA Standard Grade II, \$/tonne in-warehouse Rotterdam MB Chinese free market MMTA Standard Grade II, delivered duty-paid yuan/tonne Arsenic MB free market \$/lb Bismuth	6,900-7,200* 43,500-45,000* 1.20-1.5* 3.30-3.80*	-2.76% -0.56% 0%	▼ 05Apr 19 ▼ 03Apr 19 29 Mar 19
max Se 50 ppm, max 100 ppm Bi, \$/tonne in-warehouse Rotterdam MMTA Standard Grade II, \$/tonne in-warehouse Rotterdam MB Chinese free market MMTA Standard Grade II, delivered duty-paid yuan/tonne Arsenic MB free market \$/lb Bismuth MB free market \$/lb MB China domestic, min 99.99%, yuan/tonne	6,900-7,200* 43,500-45,000* 1.20-1.5* 3.30-3.80*	-2.76% -0.56% 0%	▼ 05Apr 19 ▼ 03Apr 19 29 Mar 19 05Apr 19
max Se 50 ppm, max 100 ppm Bi, \$/tonne in-warehouse Rotterdam MMTA Standard Grade II, \$/tonne in-warehouse Rotterdam MB Chinese free market MMTA Standard Grade II, delivered duty-paid yuan/tonne Arsenic MB free market \$/lb Bismuth MB free market \$/lb MB China domestic, min 99.99%, yuan/tonne Cadmium MB free market min 99.95% cents/lb	6,900-7,200* 43,500-45,000* 1.20-1.5* 3.30-3.80* 46,500-48,500*	-2.76% -0.56% 0% 0%	▼ 05Apr 19 ▼ 03Apr 19 29 Mar 19 05Apr 19 05Apr 19
max Se 50 ppm, max 100 ppm Bi, \$/tonne in-warehouse Rotterdam MMTA Standard Grade II, \$/tonne in-warehouse Rotterdam MB Chinese free market MMTA Standard Grade II, delivered duty-paid yuan/tonne Arsenic MB free market \$/lb Bismuth MB free market \$/lb MB China domestic, min 99.99%, yuan/tonne Cadmium MB free market min 99.95% cents/lb MB free market min 99.99% cents/lb	6,900-7,200* 43,500-45,000* 1.20-1.5* 3.30-3.80* 46,500-48,500*	-2.76% -0.56% 0% 0% 0%	▼ 05Apr 19 ▼ 03Apr 19 29 Mar 19 05Apr 19 05Apr 19
max Se 50 ppm, max 100 ppm Bi, \$/tonne in-warehouse Rotterdam MMTA Standard Grade II, \$/tonne in-warehouse Rotterdam MB Chinese free market MMTA Standard Grade II, delivered duty-paid yuan/tonne Arsenic MB free market \$/lb Bismuth MB free market \$/lb MB China domestic, min 99.99%, yuan/tonne Cadmium MB free market min 99.95% cents/lb MB free market min 99.99% cents/lb Chromium MB free market alumino-thermic min	6,900-7,200* 43,500-45,000* 1.20-1.5* 3.30-3.80* 46,500-48,500* 133-143* 137-146*	-2.76% -0.56% 0% 0% 0% 0%	▼ 05Apr 19 ▼ 03Apr 19 29 Mar 19 05Apr 19 05Apr 19 05Apr 19
max Se 50 ppm, max 100 ppm Bi, \$/tonne in-warehouse Rotterdam MMTA Standard Grade II, \$/tonne in-warehouse Rotterdam MB Chinese free market MMTA Standard Grade II, delivered duty-paid yuan/tonne Arsenic MB free market \$/lb Bismuth MB free market \$/lb MB China domestic, min 99.99%, yuan/tonne Cadmium MB free market min 99.99% cents/lb MB free market min 99.99% cents/lb Chromium MB free market alumino-thermic min 99% \$/tonne	6,900-7,200* 43,500-45,000* 1.20-1.5* 3.30-3.80* 46,500-48,500*	-2.76% -0.56% 0% 0% 0%	▼ 05Apr 19 29 Mar 19 05Apr 19 05Apr 19 05Apr 19 05Apr 19
max Se 50 ppm, max 100 ppm Bi, \$/tonne in-warehouse Rotterdam MMTA Standard Grade II, \$/tonne in-warehouse Rotterdam MB Chinese free market MMTA Standard Grade II, delivered duty-paid yuan/tonne Arsenic MB free market \$/lb Bismuth MB China domestic, min 99.99%, yuan/tonne Cadmium MB free market min 99.95% cents/lb MB free market min 99.99% cents/lb Chromium MB free market alumino-thermic min 99% \$/tonne Cobalt	6,900-7,200* 43,500-45,000* 1.20-1.5* 3.30-3.80* 46,500-48,500* 133-143* 137-146* 8,400-8,900*	-2.76% -0.56% 0% 0% 0% -1.14%	▼ 05Apr 19 29 Mar 19 05Apr 19 05Apr 19 05Apr 19 05Apr 19 05Apr 19
max Se 50 ppm, max 100 ppm Bi, \$/tonne in-warehouse Rotterdam MMTA Standard Grade II, \$/tonne in-warehouse Rotterdam MB Chinese free market MMTA Standard Grade II, delivered duty-paid yuan/tonne Arsenic MB free market \$/lb Bismuth MB free market \$/lb MB China domestic, min 99.99%, yuan/tonne Cadmium MB free market min 99.95% cents/lb MB free market min 99.99% cents/lb Chromium MB free market alumino-thermic min 99% \$/tonne Cobalt MB free market alloy-grade \$/lb	6,900-7,200* 43,500-45,000* 1,20-1,5* 3,30-3,80* 46,500-48,500* 133-143* 137-146* 8,400-8,900* 15,15-16,75*	-2.76% -0.56% 0% 0% 0% -1.14% 11.15%	▼ 05Apr 19 29 Mar 19 05Apr 19 05Apr 19 05Apr 19 05Apr 19 05Apr 19 ■ 05Apr 19
max Se 50 ppm, max 100 ppm Bi, \$/tonne in-warehouse Rotterdam MMTA Standard Grade II, \$/tonne in-warehouse Rotterdam MB Chinese free market MMTA Standard Grade II, delivered duty-paid yuan/tonne Arsenic MB free market \$/lb Bismuth MB China domestic, min 99.99%, yuan/tonne Cadmium MB free market min 99.95% cents/lb MB free market min 99.99% cents/lb Chromium MB free market alumino-thermic min 99% \$/tonne Cobalt MB free market alloy-grade \$/lb MB free market alloy-grade \$/lb	6,900-7,200* 43,500-45,000* 1.20-1.5* 3.30-3.80* 46,500-48,500* 133-143* 137-146* 8,400-8,900*	-2.76% -0.56% 0% 0% 0% -1.14%	▼ 05Apr 19 29 Mar 19 05Apr 19 05Apr 19 05Apr 19 05Apr 19 05Apr 19 ■ 05Apr 19
max Se 50 ppm, max 100 ppm Bi, \$/tonne in-warehouse Rotterdam MMTA Standard Grade II, \$/tonne in-warehouse Rotterdam MB Chinese free market MMTA Standard Grade II, delivered duty-paid yuan/tonne Arsenic MB free market \$/lb Bismuth MB free market \$/lb MB China domestic, min 99.99%, yuan/tonne Cadmium MB free market min 99.95% cents/lb MB free market min 99.99% cents/lb Chromium MB free market alumino-thermic min 99% \$/tonne Cobalt MB free market alloy-grade \$/lb MB free market alloy-grade \$/lb MB free market standard-grade \$/lb MB free market standard-grade \$/lb MB free market standard-grade \$/lb	6,900-7,200* 43,500-45,000* 1.20-1.5* 3.30-3.80* 46,500-48,500* 133-143* 137-146* 8,400-8,900* 15.15-16.75* 14.5-16.20*	-2.76% -0.56% 0% 0% 0% -1.14% 11.15% 9.06%	▼ 05Apr 19 29 Mar 19 05Apr 19 05Apr 19 05Apr 19 05Apr 19 ■ 05Apr 19 ■ 05Apr 19
max Se 50 ppm, max 100 ppm Bi, \$/tonne in-warehouse Rotterdam MMTA Standard Grade II, \$/tonne in-warehouse Rotterdam MB Chinese free market MMTA Standard Grade II, delivered duty-paid yuan/tonne Arsenic MB free market \$/lb Bismuth MB free market \$/lb MB China domestic, min 99.99%, yuan/tonne Cadmium MB free market min 99.99% cents/lb Chromium MB free market alumino-thermic min 99% \$/tonne Cobalt MB free market alloy-grade \$/lb MB free market standard-grade \$/lb MB high-grade, weighted average of all confirmed international trades, \$/lb	6,900-7,200* 43,500-45,000* 1,20-1,5* 3,30-3,80* 46,500-48,500* 133-143* 137-146* 8,400-8,900* 15,15-16,75*	-2.76% -0.56% 0% 0% 0% -1.14% 11.15%	▼ 05Apr 19 29 Mar 19 05Apr 19 05Apr 19 05Apr 19 05Apr 19 ■ 05Apr 19 ■ 05Apr 19
max Se 50 ppm, max 100 ppm Bi, \$/tonne in-warehouse Rotterdam MMTA Standard Grade II, \$/tonne in-warehouse Rotterdam MB Chinese free market MMTA Standard Grade II, delivered duty-paid yuan/tonne Arsenic MB free market \$/lb Bismuth MB free market \$/lb MB China domestic, min 99.99%, yuan/tonne Cadmium MB free market min 99.95% cents/lb MB free market min 99.99% cents/lb Chromium MB free market alumino-thermic min 99% \$/tonne Cobalt MB free market alloy-grade \$/lb MB free market standard-grade \$/lb MB free market standard-grade \$/lb MB high-grade, weighted average of all confirmed international trades, \$/lb MB low-grade, weighted average of	6,900-7,200* 43,500-45,000* 1.20-1.5* 3.30-3.80* 46,500-48,500* 133-143* 137-146* 8,400-8,900* 15.15-16.75* 14.5-16.20*	-2.76% -0.56% 0% 0% 0% -1.14% 11.15% 9.06%	▼ 05Apr 19 29 Mar 19 29 Mar 19 05 Apr 19 05 Apr 19 05 Apr 19 ■ 05 Apr 19 ■ 05 Apr 19 ■ 05 Apr 19
max Se 50 ppm, max 100 ppm Bi, \$/tonne in-warehouse Rotterdam MMTA Standard Grade II, \$/tonne in-warehouse Rotterdam MB Chinese free market MMTA Standard Grade II, delivered duty-paid yuan/tonne Arsenic MB free market \$/lb Bismuth MB free market \$/lb MB China domestic, min 99.99%, yuan/tonne Cadmium MB free market min 99.95% cents/lb MB free market min 99.99% cents/lb Chromium MB free market allumino-thermic min 99% \$/tonne Cobalt MB free market alloy-grade \$/lb MB free market standard-grade \$/lb MB free market standard-grade \$/lb MB high-grade, weighted average of all confirmed international trades, \$/lb MB low-grade, weighted average of all confirmed international trades, \$/lb	6,900-7,200* 43,500-45,000* 1.20-1.5* 3.30-3.80* 46,500-48,500* 133-143* 137-146* 8,400-8,900* 15.15-16.75* 14.5-16.20* 15.90*	-2.76% -0.56% 0% 0% 0% 0% -1.14% 11.15% 9.06%	▼ 05Apr 19 29 Mar 19 29 Mar 19 05 Apr 19 05 Apr 19 05 Apr 19 ■ 05 Apr 19 ■ 05 Apr 19 ■ 05 Apr 19
max Se 50 ppm, max 100 ppm Bi, \$/tonne in-warehouse Rotterdam MMTA Standard Grade II, \$/tonne in-warehouse Rotterdam MB Chinese free market MMTA Standard Grade II, delivered duty-paid yuan/tonne Arsenic MB free market \$/lb Bismuth MB China domestic, min 99.99%, yuan/tonne Cadmium MB free market min 99.95% cents/lb MB free market min 99.99% cents/lb Chromium MB free market alumino-thermic min 99% \$/tonne Cobalt MB free market alloy-grade \$/lb	6,900-7,200* 43,500-45,000* 1.20-1.5* 3.30-3.80* 46,500-48,500* 133-143* 137-146* 8,400-8,900* 15.15-16.75* 14.5-16.20* 15.90*	-2.76% -0.56% 0% 0% 0% 0% -1.14% 11.15% 9.06% 11.03%	▼ 03 Apr 18 29 Mar 18 05 Apr 18 05 Apr 18 05 Apr 18 ▼ 05 Apr 18 ▲ 05 Apr 18 ▲ 05 Apr 18
max Se 50 ppm, max 100 ppm Bi, \$/tonne in-warehouse Rotterdam MMTA Standard Grade II, \$/tonne in-warehouse Rotterdam MB Chinese free market MMTA Standard Grade II, delivered duty-paid yuan/tonne Arsenic MB free market \$/lb Bismuth MB free market \$/lb MB China domestic, min 99.99%, yuan/tonne Cadmium MB free market min 99.95% cents/lb Chromium MB free market alumino-thermic min 99% \$/tonne Cobalt MB free market alloy-grade \$/lb MB free market standard-grade \$/lb MB free market standard-grade \$/lb MB high-grade, weighted average of all confirmed international trades, \$/lb MB China domestic, min 99.8% yuan/tonne Cobalt hydroxide index min 30% Co,	6,900-7,200* 43,500-45,000* 1.20-1.5* 3.30-3.80* 46,500-48,500* 133-143* 137-146* 8,400-8,900* 15.15-16.75* 14.5-16.20* 15.90* 15.65*	-2.76% -0.56% 0% 0% 0% 0% -1.14% 11.15% 9.06% 11.03% 10.21% * 3.7%	▼ 05Apr 15 29 Mar 15 29 Mar 15 05 Apr 15 05 Apr 15 05 Apr 15 △ 05 Apr 15
max Se 50 ppm, max 100 ppm Bi, \$/tonne in-warehouse Rotterdam MMTA Standard Grade II, \$/tonne in-warehouse Rotterdam MB Chinese free market MMTA Standard Grade II, delivered duty-paid yuan/tonne Arsenic MB free market \$/lb Bismuth MB free market \$/lb MB China domestic, min 99.99%, yuan/tonne Cadmium MB free market min 99.95% cents/lb MB free market min 99.99% cents/lb Chromium MB free market allumino-thermic min 99% \$/tonne Cobalt MB free market alloy-grade \$/lb MB free market standard-grade \$/lb MB free market standard-grade \$/lb MB high-grade, weighted average of all confirmed international trades, \$/lb MB low-grade, weighted average of all confirmed international trades, \$/lb MB China domestic, min 99.8% yuan/tonne	6,900-7,200* 43,500-45,000* 1.20-1.5* 3.30-3.80* 46,500-48,500* 133-143* 137-146* 8,400-8,900* 15.15-16.75* 14.5-16.20* 15.90*	-2.76% -0.56% 0% 0% 0% 0% -1.14% 11.15% 9.06% 11.03%	▼ 05Apr 19 29 Mar 19 05 Apr 19 ■ 05 Apr 19 ■ 05 Apr 19 ■ 05 Apr 19 ■ 05 Apr 19

	Price	Change	Assessed
Cobalt hydroxide payable indicator, min	11100	Onlange	Assessed
30% Co, cif China, % payable of Fastmarkets' standard-grade cobalt price (low-end)	66-68*	2.29%	▲ 29 Mar 19
Cobalt tetroxide min 72.6% Co delivered China yuan/tonne	170,000-180,000	* 0%	05 Apr 19
Cobalt sulfate, Co 20.5% min, China ex-works, yuan/tonne	47,000-49,000*	4.35%	▲ 05 Apr 19
Cobalt sulfate, Co 20.5% min, China ex-works, adjustment to low-grade			
cobalt low-end price at Co 20.5% basis, \$/lb	0-0*	-26.67%	▼ 05 Apr 19
Gallium			
MB free market \$/kg	153-173*	0%	05 Apr 19
MB China domestic, min 99.99%, yuan/kg	1,000-1,040*	0.99%	▲ 03 Apr 19
Germanium			
Germanium dioxide MB free market \$/kg	950-1,150*	0%	05 Apr 19
Germanium metal \$/kg Rotterdam	1,320-1,440*	-1.43%	▼ 05 Apr 19
Germanium metal MB China domestic, min 99.999%, yuan/kg	7,700-8,300*	-2.44%	▼ 03 Apr 19
Hafnium			<u> </u>
Hafnium 1% Zr max, in-warehouse	000 4 0504	0.50/	
global locations, \$/kg	900-1,050*	-2.5%	▼ 29 Mar 19
Indium MB free market \$/kg	190-215*	-3.57%	▼ 05 Apr 19
MB China domestic, min 99.99%	100 210	0.01 /0	, oo, p. 10
yuan/kg	1,250-1,280*	-0.39%	▼ 03 Apr 19
Magnesium	0.040.0.740*	00/	05.410
European free market \$ per tonne China free market min 99.8% Mg, fob	2,640-2,740*	0%	05 Apr 19
China main ports, \$ per tonne	2,600-2,630*	0%	05 Apr 19
MB Chinese free market min 99% Mg, ex-works yuan/tonne	16,900-17,000*	0%	05 Apr 19
Manganese flake			
MB free market 99.7%, \$/tonne	2,000-2,100*	2.5%	▲ 05 Apr 19
Mercury MB free market \$ per flask	2,400-2,700*	0%	29 Mar 19
Rhenium in-warehouse Rotterdam duty paid			
Metal pellets, min 99.9% \$/lb	650-715*	0%	29 Mar 19
APR catalytic grade \$/kg Re Selenium	1,300-1,580*	0%	29 Mar 19
MB free market \$/lb	9-11*	0%	05 Apr 19
MB China domestic, min 99.9%,			
yuan/kg	160-190*	0%	05 Apr 19
Silicon Grade 441, min 99% Si in-warehouse			
Rotterdam, €/tonne	1,820-1,920*	-1.58%	▼ 05 Apr 19
Grade 553, min 98.5% Si in-warehouse Rotterdam, €/tonne	1 750 1 920*	-3.12%	▼ 05 Apr 19
US free market cents/lb	1,750-1,820* 111-116*	-2.16%	▼ 05 Apr 19 ▼ 11 Mar 19
Export from mainland China min 98.5%, \$/tonne fob	1,520-1,600*	0%	05 Apr 19
Tellurium			
MB free market 99.9-99.99%, \$/kg	53-65*	0%	05 Apr 19
MB China domestic, min 99.99%, yuan/kg	410-430*	0%	05 Apr 19
Titanium			
MB free market ferro-titanium 70% (max 4.5% AI) \$/kg Ti d/d Europe	5.10-5.5*	0%	03 Apr 19
Titanium ores \$/tonne			
Rutile conc min 95% Tio2 bagged, fob/Aus	1,045-1,350	0%	04 Apr 19
Rutile bulk conc min 95% Tio2 fob/Aus	1,000-1,100	0%	04 Apr 10
Ilmenite concentrate, 47-49% Tio2 cif China	170-180	0%	04 Apr 19 04 Apr 19
,			- F
† week-on-week change			continued>





	Price	Change [†]	Assessed
Molybdenum molybdic oxide			
Europe drummed molybdic oxide \$/lb Mo	12.20-12.30*	1.03%	▲ 05 Apr 19
US canned molybdic oxide \$/lb Mo	12.10-12.30*	0%	04 Apr 19
Ferro-molybdenum			
Basis 65% min, in-warehouse Rotterdam \$/kg Mo	29.30-29.60*	3.42%	▲ 05 Apr 19
US free market 65-70% Mo \$/Ib in-warehouse Pittsburgh	13.30-13.65*	1.13%	▲ 04 Apr 19
Tungsten			
European free market APT \$/mtu	270-282*	-0.18%	▼ 05 Apr 1
Export from mainland China APT Chinese No1 grade, min 88.5% W03, S/mtu fob	270-277*	0%	03 Apr 1
MB Chinese free market concentrate 65% Wo3 in-warehouse China yuan/tonne	96,000-99,000*	-0.51%	▼ 03Apr1
Ferro-tungsten			
Basis 75% W min \$/kg W in-warehouse Rotterdam duty-unpaid	35.80-36.80*	0.83%	▲ 05 Apr 1
Vanadium			
Ferro-vanadium basis 78% min, fob, China \$/kg V	54-58.5*	-6.64%	▼ 04 Apr 1
Ferro-vanadium basis 78% min, free delivery duty paid consumer plant,	40.50*	0.000/	05.44
1st grade, Western Europe \$/kg V	48-52*	-9.09%	▼ 05 Apr 1
US free market ferro-vanadium \$/Ib in-warehouse Pittsburgh	28-31.5*	0%	04 Apr 1
Vanadium pentoxide 98% min, fob, China \$/lb V205	12-13*	-7.41%	▼ 04 Apr 1
Vanadium pentoxide min 98%, in-warehouse Rotterdam \$/lb V205	10.55-12*	-10.69%	▼ 05Apr1

	Price	Change [†]	Assessed
Ferro-chrome \$/Ib Cr		ogo	7.000000
China import charge chrome 50% Cr index, cif Shanghai, duty-unpaid	0.87*	0%	05 Apr 19
Ferro-Chrome European Benchmark Indicator, Lumpy Cr charge basis 52% (and high carbon), \$ per lb	1.20*	0%	05 Apr 19
Spot 6-8% C basis 50% Cr delivered duty paid China yuan/tonne	7,100-7,300*	0%	05 Apr 19
Contract 6-8% C basis 50% Cr delivered duty paid China yuan/tonne	6,950-7,300*	0%	05 Apr 19
Lumpy Cr charge basis 52% Cr (and high carbon) quarterly	1.2*	7.14%	▲ 01 Apr 19
High carbon 6-8.5% C basis 60-70% Cr max 1.5% Si, major European destinations	0.98-1.18*	0%	05 Apr 19
0.10% C average 65-70% Cr	1.90-2.10*	-2.91%	▼ 05 Apr 19
European low carbon in-warehouse 0.06% C max - 65% Cr	1.94-2.10*	-2.88%	▼ 05 Apr 19
Low phosphorous Cr min 65% C max 7% Si max 1% p max 0.015% Ti max 0.05%	1.03-1.15*	0%	05 Apr 19
High-carbon ferro-chrome 57-65% Cr, cif duty-updaid Japan, \$/lb	0.86-0.89*	0%	04 Apr 19
High carbon ferro-chrome 57-65% Cr, cif duty-unpaid South Korea, \$/lb	0.85-0.87*	0%	04 Apr 19
US free market low carbon duty-paid fob Pit	ttsburgh		
US free market in-warehouse Pittsburgh 6-8% C basis 60-65% Cr max 2% Si	1.080-1.190*	-0.87%	▼ 04 Apr 19
0.05%C - 65% min Cr	2.18-2.22*	-1.12%	▼ 04 Apr 19
0.10% C - 62% min Cr	1.98-2*	0%	04 Apr 19
0.15% C - 60% min Cr	1.90-1.93*	0%	04 Apr 19

	Price	Change	Assessed
Chrome ore \$/tonne			
Chrome ore cif main Chinese ports			
South African UG2 chrome ore concs, index basis 42%	185*	-0.54%	▼ 05 Apr 19
Turkish lumpy 40-42% cfr main Chinese ports	235-245*	0%	05 Apr 19
Chrome Ore inventories at the main			
ports of Tianjin, Qinzhou, Lianyungang and Shanghai, million tonnes	2.43-2.48*	-5.94%	▼ 01 Apr 19
Ferro-manganese			
basis 78% Mn (scale pro rata) standard 7.5% C €/tonne	1,060-1,100*	0.93%	▲ 05 Apr 19
US free market 78% Mn standard 7.5% C \$/long ton in-warehouse Pittsburgh	1,350-1,420*	0.73%	▲ 04 Apr 19
US free market medium carbon duty-paid fob Pittsburgh, 80% min Mn 1.5% max C \$/Ib	1.13-1.15*	0%	04 Apr 19
MB Chinese free market min 65% Mn max 7.0% C in-warehouse China yuan/tonne	7,100-7,200*	0%	05 Apr 19
Manganese ore			
44% Mn index, cif Tianjin \$/dmtu of metal contained	6.43*	-0.46%	▼ 05 Apr 19
37% Mn index, fob Port Elizabeth \$/dmtu of metal contained	5.53*	0.36%	▲ 05 Apr 19
37% Mn index, cif Tianjin \$/dmtu of metal contained	6.20*	0.49%	▲ 05 Apr 19
base 37% Mn port index, range 35-39%, fot Tianjin yuan/dmtu	49.40*	-1.98%	▼ 05 Apr 19
base 44% Mn port index, range 42-48%, fot Tianjin yuan/dmtu	54.5*	-2.33%	▼ 05 Apr 19
Inventories at the main ports of Tianjin and Qinzhou, million tonnes	3.15-3.25*	-0.47%	▼ 03 Apr 19
Ferro-nickel			
China premium, 26-32% nickel contained, cif China, \$/tonne	-250120*	0%	25 Feb 19
Ferro-silicon			
Lumpy basis 75% Si (scale pro rata), major European destinations, €/tonne	1,060-1,120*	-0.91%	▼ 05 Apr 19
US free market \$/lb in-warehouse Pittsburgh lumpy basis 75% Si - imported	0.98-1*	0%	04 Apr 19
Export from mainland China, min 75% Si, 7.5% C, \$/tonne, fob	1,190-1,240*	0%	05 Apr 19
MB Chinese free market min 75% Si, in-warehouse China, yuan/tonne	6,100-6,400*	0%	05 Apr 19
Silico-manganese			
Lumpy basis 65-75% Mn basis 15-19% Si (scale pro rata), major European	1 000 1 040*	2 020/	▲ 05 Apr 10
destinations, €/tonne US free market \$/lb in-warehouse	1,000-1,040*	3.03%	▲ 05 Apr 19
Pittsburgh MB Chinese free market min 65% Mn	0.63-0.65*	-2.29%	▼ 04 Apr 19
max 17% Si in-warehouse duty-paid China yuan/tonne	7,500-7,600*	0%	05 Apr 19
65% min Mn 16% min Si \$/tonne fob India	1,040-1,050*	0.48%	▲ 05 Apr 19





CARBON STEEL - EUROPE				CARBON STEEL - CIS				
	Price	Change [†]	Assessed		Price	Change [†]		Assessed
Northern Europe imports				CIS exports (Black Sea)				
Fastmarkets MB's assessment of cfr prices is steel, € per tonne cfr main EU port	for imported, non-EU	origin, commercial-	quality carbon	Fastmarkets MB's assessment of CIS carbon steel, \$ per tonne fob stowed n		e the CIS of co	mmerc	al-quality
Rebar	500-505*	0%	03 Apr 19	Billetindex	442*	-1.56%	▼	05 Apr 19
Wire rod (mesh quality)	520-530*	0%	03 Apr 19	Slab	490-490*	-1.01%	•	01 Apr 19
Plate (8-40mm)	550-560*	0%	03 Apr 19	Rebar	470-475*	-2.07%	▼	01 Apr 19
Hot rolled coil	480-490*	0%	03 Apr 19	Wire rod (mesh)	510-520*	-0.48%	▼	01 Apr 19
Cold rolled coil	560-580*	0%	03 Apr 19	Heavy plate (10-50mm)	590-625*	-0.82%	•	01 Apr 19
Hot-dip galvanized coil	590-600*	0%	03 Apr 19	Hot rolled coil	500-515*	-1.46%	▼	01 Apr 19
Southern Europe imports				Cold rolled coil	555-560*	0%		01 Apr 19
Fastmarkets MB's assessment of cfr prices is steel, € per tonne cfr main EU port	for imported, non-EU	origin, commercial-	quality carbon	Russia domestic		:-11;+1	h = = = 4=	
Rebar	470-500*	0%	03 Apr 19	Fastmarkets MB's assessment of price tonne, carriage paid to (cpt) inc VAT	es within Russia for commerc	iai-quaiity cart	oon stee	ei, rubies pei
Wire rod (mesh quality)	520-530*	0%	03 Apr 19	Rebar	39,000-40,000*	0%		01 Apr 19
Plate (8-40mm)	530-550*	0%	03 Apr 19	Hot rolled sheet	43,900-44,000*	0%		01 Apr 19
Hot rolled coil	450-475*		▼ 03 Apr 19	Cold rolled sheet	49,300-51,000*	1.01%		01 Apr 19
Cold rolled coil	550-560*	0%	03 Apr 19	Plate	43,000-48,000*	-2.15%	-	01 Apr 19
Hot-dip galvanized coil	590-600*	0%	03 Apr 19	1 late	43,000-40,000	-2.1370		0170113
Southern Europe exports	330-000	070	00Api 10	CARBON STEEL - MIDDLE EAST				
	E		# .		Price	Change [†]		Assessed
Fastmarkets MB's assessment of Southern commercial-quality carbon steel, € per tonne	e fob main Southern E	uropean port		Turkish exports	11100	onunge		71000000
Rebar Wire rod (mesh quality)	480-490* 485-495*		▲ 03 Apr 19 ▼ 03 Apr 19	Fastmarkets MB's assessment of Turk per tonne fob main Turkish port	kish mills' prices for export of c	ommercial-qu	ıality ca	rbon steel, \$
Northern Europe domestic			· ·	Billet	455-465*	-2.65%	•	04 Apr 19
Fastmarkets MB's assessment of prices with	hin the ELL (evoluding	tha LIK) for commo	roial quality	Rebar	485-490*	-1.52%	▼	04 Apr 19
carbon steel of EU origin, € per tonne deliver	, -	ine OK) for comme	rciai-quality	Wire rod (mesh quality)	510-520*	0%		04 Apr 19
Rebar	535-550*	-0.46%	▼ 03 Apr 19	Merchant bars	550-555*	1.84%	•	04 Apr 19
Wire rod (mesh quality)	535-550*	0%	03 Apr 19	Structural pipe	590-600*	-6.3%		13 Mar 19
Sections (medium)	630-640*		▼ 03 Apr 19	Hot rolled coil	520-525*	0%		05 Apr 19
Beams	600-635*	0%	03 Apr 19	Hot dip galvanized	720-725*	-0.34%	_	05 Apr 19
Southern Europe domestic				Turkish domestic				
Fastmarkets MB's assessment of prices with	hin the ELL (excluding	the LIK) for commo	roial quality	Fastmarkets MB's assessment of price	es within Turkey for commerc	ial-quality carb	on stee	ol of Turkish
carbon steel of EU origin, € per tonne deliver		ine ory for comme	rcial-quality	origin, \$ pertonne ex-works	oo mamii ramoy lor ooniinolor	ar quanty our	7011 0100	n or ramaon
Rebar	485-515*	-3.38%	▼ 03 Apr 19	Billet	460-470*	0%		04 Apr 19
Wire rod (mesh quality)	535-550*	0%	03 Apr 19	Hot rolled coil	530-540*	0%		05 Apr 19
Sections (medium)	625-645*		▼ 03 Apr 19	Cold rolled coil	610-615*	0%		05 Apr 19
Beams	625-640*		▼ 03 Apr 19	Hot dip galvanized	720-740*	-0.68%	•	05 Apr 19
Central Europe domestic € per tonne ex-		-0.7070	V 00/4pi 15	Prepainted galvanized	800-815*	-1.52%	<u> </u>	05 Apr 19
Hot rolled coil	480-490*	-1.02%	▼ 03 Apr 19	Fastmarkets MB's assessment of price				
		-1.02/0	▼ 03Api 19	origin, TRY pertonne ex-works 18% V	•	ar-quanty cars	7011 3100	TOT TURNSTI
Poland domestic zloty per tonne ex-work		0.000/	05.440	Rebar	3,200-3,250*	0%		04 Apr 19
Rebar	2,220-2,290*	-0.66%	▼ 05 Apr 19	Wire rod (mesh quality)	3,400-3,500*	0%		04 Apr 19
Northern Europe € per tonne ex-works				Turkish imports	.,,			
Plate (8-40mm)	575-595*		▲ 03 Apr 19	·	aa far impartad aammaraial a	ualitu aarban s	tool C	aartanna afr
Hot rolled coil	500-505*		▼ 03 Apr 19	Fastmarkets MB's assessment of price main Turkish port	es for imported commercial-q	ианту сагроп 8	steer, \$	per tonne cir
Cold rolled coil	580-600*	-0.84%	▼ 03 Apr 19	Billet	455-465*	-0.54%	•	04 Apr 19
Hot-dip galvanized coil	600-610*	0%	03 Apr 19	Hot rolled coil	515-530*	-2.34%	Ť	05 Apr 19
Southern Europe € per tonne ex-works				Cold rolled coil	575-580*	0%	•	05 Apr 19
Plate (8-40mm)	555-570*	0%	03 Apr 19		07.0-000	0 70		00Api 13
Hot rolled coil	460-490*	1.06%	▲ 03 Apr 19	UAE imports			,	,
Cold rolled coil	540-575*	2.29%	▲ 03 Apr 19	Fastmarkets MB's assessment of price	es tor imported commercial-q	uality carbon s	steel, \$	oer tonne cfr
Hot-dip galvanized coil	540-575*	1.36%	▲ 03 Apr 19	Jebel Ali Billot	405 500*	00/		00440
				Billet	495-500*	0%		02 Apr 19
				Rebar	530-535*	0%		02 Apr 19
				Hot rolled coil	565-570*	2.25%		02 Apr 19
				Cold rolled coil	640-645*	4.47%		02 Apr 19
				Hot dip galvanized coil	715-780*	1.7%		02 Apr 19
				Saudi Arabia imports				
				Fastmarkets MB's assessment of price	es for imported commercial-q	uality carbon s	steel, \$	oer tonne cfr
				Hot rolled poil	EGE E70*	2.250/	A	02 4 == 10

Hot rolled coil

†week-on-week change

565-570*

2.25%

02 Apr 19

continued >

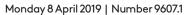




UAE domestic	Price	Change	Assessed		Price	Change	Assessed
				Wire rod (low carbon)	744-762*	0%	19 Mar 19
Fastmarkets MB's assessment of prices w	vithin UAE for commercia	l-quality carbon st	eel of UAE origin,	Medium sections	790-810*	3.9%	▲ 28 Mar 19
dirhams per tonne ex-works				Medium plate	800-850*	-1.79%	▼ 03 Apr 19
Rebar	2,000-2,007*	0%	02 Apr 19	Hot rolled coil (commodity)	660-700*	0.74%	▲ 03 Apr 19
Iran exports				Cold rolled coil	780-800*	1.28%	▲ 03 Apr 19
Fastmarkets MB's assessment of prices q	uoted by Iranian supplier	rs for commercial-	quality carbon	Hot dipped galvanized 0.012-0.015, G30	980-1,040*	0%	03 Apr 19
steel to overseas buyers, \$ per tonne fob I			,	ERW linepipe (X42)	1,130-1,200*	1.3%	▲ 26 Mar 19
Billet	395-405*	0%	03 Apr 19	OCTG API5CT - casing J55	1,030-1,100*	-0.7%	▼ 26 Mar 19
Slab	380-390*	-1.28%	▼ 03 Apr 19	US domestic			
Egyptian domestic			·	Fastmarket AMM's assessment of prices with	in the LISA for comme	arcial quality carbo	on stool of LIS or
Fastmarkets MB's assessment of prices w	within Faynt for commerci	ial-quality carbon	steel of Favotian	Canadian origin, \$ per short ton, delivery term		arcial-quality carbo	11131661010301
origin, E£ pertonne ex-works	ntilli Egypt for commerci	ar-quality carbon	steer or Egyptian	Rebar (fob mill)	705-730*	0%	03 Apr 19
Rebar	11,350-11,650*	0%	04 Apr 19	Plate (fob mill)	920-920*	0%	29 Mar 19
Egyptian import	**,*****			Hot rolled sheet Midwest index (fob mill)	693-693*		▲ 04 Apr 19
	5 - 1			Cold rolled sheet (fob mill)	840-840*	0%	04 Apr 19
Fastmarkets MB's assessment of prices for main port	or importea commerciai-α	quality carbon stee	ei, \$ per tonne ctr	Hot-dip galvanized (base) Midwest	040-040	0 70	04Api 13
Billet	460-470*	-1.06%	▼ 04 Apr 19	(fob mill)	840-840*	0%	04 Apr 19
billet	400-470	-1.00/0	▼ 04Api 19	OCTG API5CT - casing J55 (fob mill)	1,200-1,235*		▼ 26 Mar 19
CARRON STEEL LATIN AMERICA				Fastmarket AMM's assessment of prices with			
CARBON STEEL - LATIN AMERICA				Canadian origin, \$ per hundredweight, deliver		n oran-quanty carbo	31001010001
	Price	Change [†]	Assessed	Merchant bar 3 x 3 1/4 angle (fob mill)	37.5-37.5*	0%	29 Mar 19
Latin American exports				merenanceal exemple (resimm)	07.0 07.0		2011101 10
Fastmarkets MB's assessment of Latin Art	nerican mills' prices for e	xport outside Latin	America of	CARBON STEEL - ASIA			
commercial-quality carbon steel, \$ per tor	nne fob stowed main Latir	n American port			Price	Change [†]	Assessed
Billet	450-460*	0%	05 Apr 19	China exports			
Slab, Brazil	510-550*	0%	05 Apr 19	Fastmarkets MB's assessment of Chinese mi	lls prices for export of	commercial-quali	tv carbon steel. \$
Wire rod mesh quality	560-580*	0%	05 Apr 19	per tonne fob main China port	no priodo for expert of	commoroidi quan	ι, σαι 2011 στοσί, φ
Heavy plate over 10mm	600-610*	0%	05 Apr 19	Rebarindex	529-529*	-0.38%	▼ 04 Apr 19
Hot rolled coil (dry)	550-555*	0%	05 Apr 19	Wire rod (mesh quality)	535-540*		 ▲ 02 Apr 19
Cold rolled coil	590-600*	0%	05 Apr 19	Heavy plate	540-550*		▼ 02 Apr 19
Galvanized coil	800-810*	0%	05 Apr 19	Hot rolled coil index	527-527*		▼ 04 Apr 19
South America imports			·	Cold rolled coil	565-575*	0%	02 Apr 19
Fastmarkets MB's assessment of cfr price	es for imported commerc	ial-quality carbon	steel	Galvanized coil 1mm	620-630*		▲ 02 Apr 19
\$ per tonne cfr main ports	oror importou, commerci	rar quanty ourson	0.000,	Eastern China domestic	020 000	0.1.70	- 027 (p. 10
Plate	570-580*	0%	05 Apr 19				
Hot rolled coil	565-575*	0%	05 Apr 19	Fastmarkets MB's assessment of prices in ea Chinese origin, yuan per tonne ex-warehouse		ierciai-quality cart	iori steei oi
Cold rolled coil			05 Apr 19	Offinese origin, your per tornic ex-warehouse			
	610-620*	U%		Dohor		1 05%	▲ 04 Apr 10
	610-620*	0%		Rebar	3,900-3,950*		△ 04 Apr 19
Galvanized coil	660-680*		▲ 05 Apr 19	Wire rod (mesh)	3,900-3,980*	1.03%	▲ 04 Apr 19
Galvanized coil Argentina domestic \$ per tonne ex-wor	660-680* rks	0.75%	▲ 05 Apr 19	Wire rod (mesh) Sections	3,900-3,980* 3,900-3,950*	1.03% 0%	04 Apr 19
Galvanized coil Argentina domestic \$ per tonne ex-wor Fastmarkets MB's assessment of prices w	660-680* rks	0.75%	▲ 05 Apr 19	Wire rod (mesh) Sections Plate	3,900-3,980* 3,900-3,950* 3,950-4,000*	1.03% 0% -0.75%	04 Apr 19 04 Apr 19 ▼ 04 Apr 19
Galvanized coil Argentina domestic \$ per tonne ex-wor Fastmarkets MB's assessment of prices w tonne	660-680* rks within Argentina for comm	0.75%	05 Apr 19	Wire rod (mesh) Sections Plate Hot rolled coil (min 2mm)	3,900-3,980* 3,900-3,950* 3,950-4,000* 3,890-3,900*	1.03% 0% -0.75% 1.04%	 04 Apr 19 04 Apr 19 ✓ 04 Apr 19 △ 04 Apr 19
Galvanized coil Argentina domestic \$ per tonne ex-wor Fastmarkets MB's assessment of prices w tonne Hotrolled coil	660-680* rks within Argentina for comm 750-755*	0.75% .nercial-quality carb	05 Apr 19 on steel, \$ per 08 Mar 19	Wire rod (mesh) Sections Plate Hot rolled coil (min 2mm) Cold rolled coil (0.5 - 2 mm)	3,900-3,980* 3,900-3,950* 3,950-4,000* 3,890-3,900* 4,300-4,330*	1.03% 0% -0.75% 1.04% -1.15%	 04 Apr 19 04 Apr 19 04 Apr 19 ✓ 04 Apr 19 ✓ 04 Apr 19
Galvanized coil Argentina domestic \$ per tonne ex-wor Fastmarkets MB's assessment of prices w tonne Hot rolled coil Cold rolled coil	660-680* rks within Argentina for comm 750-755* 850-860*	0.75% nercial-quality carb 0% 0%	05 Apr 19 00 steel, \$ per 08 Mar 19 08 Mar 19	Wire rod (mesh) Sections Plate Hot rolled coil (min 2mm)	3,900-3,980* 3,900-3,950* 3,950-4,000* 3,890-3,900*	1.03% 0% -0.75% 1.04% -1.15%	 04 Apr 19 04 Apr 19 ✓ 04 Apr 19 △ 04 Apr 19
Galvanized coil Argentina domestic \$ per tonne ex-wor Fastmarkets MB's assessment of prices w tonne Hot rolled coil Cold rolled coil Galvanized coil	660-680* rks within Argentina for comm 750-755* 850-860* 1,090-1,170*	0.75% nercial-quality carb 0% 0% 0%	05 Apr 19 00 steel, \$ per 08 Mar 19 08 Mar 19 08 Mar 19	Wire rod (mesh) Sections Plate Hot rolled coil (min 2mm) Cold rolled coil (0.5 - 2 mm)	3,900-3,980* 3,900-3,950* 3,950-4,000* 3,890-3,900* 4,300-4,330*	1.03% 0% -0.75% 1.04% -1.15%	 04 Apr 19 04 Apr 19 04 Apr 19 ✓ 04 Apr 19 ✓ 04 Apr 19
Galvanized coil Argentina domestic \$ per tonne ex-wor Fastmarkets MB's assessment of prices w tonne Hot rolled coil Cold rolled coil Galvanized coil Rebar	660-680* rks within Argentina for comm 750-755* 850-860*	0.75% nercial-quality carb 0% 0%	05 Apr 19 00 steel, \$ per 08 Mar 19 08 Mar 19	Wire rod (mesh) Sections Plate Hot rolled coil (min 2mm) Cold rolled coil (0.5 - 2 mm) Hot-dip galvanized coil	3,900-3,980* 3,900-3,950* 3,950-4,000* 3,890-3,900* 4,300-4,330* 4,650-4,730*	1.03% 0% -0.75% 1.04% -1.15% 0.54%	04 Apr 19 04 Apr 19 ▼ 04 Apr 19 ▲ 04 Apr 19 ▼ 04 Apr 19 ▲ 04 Apr 19
Galvanized coil Argentina domestic \$ per tonne ex-wor Fastmarkets MB's assessment of prices w tonne Hot rolled coil Cold rolled coil Galvanized coil	660-680* rks within Argentina for comm 750-755* 850-860* 1,090-1,170*	0.75% nercial-quality carb 0% 0% 0%	05 Apr 19 00 steel, \$ per 08 Mar 19 08 Mar 19 08 Mar 19	Wire rod (mesh) Sections Plate Hot rolled coil (min 2mm) Cold rolled coil (0.5 - 2 mm) Hot-dip galvanized coil Northern China domestic	3,900-3,980* 3,900-3,950* 3,950-4,000* 3,890-3,900* 4,300-4,330* 4,650-4,730* **Them China for communication of the communication of t	1.03% 0% -0.75% 1.04% -1.15% 0.54%	04 Apr 19 04 Apr 19 ▼ 04 Apr 19 ▲ 04 Apr 19 ▼ 04 Apr 19 ▲ 04 Apr 19
Galvanized coil Argentina domestic \$ per tonne ex-wor Fastmarkets MB's assessment of prices w tonne Hot rolled coil Cold rolled coil Galvanized coil Rebar Brazil domestic Fastmarkets MB's assessment of prices w	660-680* rks within Argentina for comm 750-755* 850-860* 1,090-1,170* 850-860*	0.75% ercial-quality carb 0% 0% 0% 0%	05 Apr 19 on steel, \$ per 08 Mar 19 08 Mar 19 08 Mar 19 08 Mar 19	Wire rod (mesh) Sections Plate Hot rolled coil (min 2mm) Cold rolled coil (0.5 - 2 mm) Hot-dip galvanized coil Northern China domestic Fastmarkets MB's assessment of prices in no	3,900-3,980* 3,900-3,950* 3,950-4,000* 3,890-3,900* 4,300-4,330* 4,650-4,730* **Them China for communication of the communication of t	1.03% 0% -0.75% 1.04% -1.15% 0.54% mercial-quality can	04 Apr 19 04 Apr 19 ▼ 04 Apr 19 ▲ 04 Apr 19 ▼ 04 Apr 19 ▲ 04 Apr 19
Galvanized coil Argentina domestic \$ per tonne ex-wor Fastmarkets MB's assessment of prices w tonne Hot rolled coil Cold rolled coil Galvanized coil Rebar Brazil domestic Fastmarkets MB's assessment of prices w tonne ex-works	660-680* rks within Argentina for comm 750-755* 850-860* 1,090-1,170* 850-860*	0.75% ercial-quality carb 0% 0% 0% 0%	05 Apr 19 on steel, \$ per 08 Mar 19 08 Mar 19 08 Mar 19 08 Mar 19	Wire rod (mesh) Sections Plate Hot rolled coil (min 2mm) Cold rolled coil (0.5 - 2 mm) Hot-dip galvanized coil Northern China domestic Fastmarkets MB's assessment of prices in no Chinese origin (Tangshan), yuan per tonne ex	3,900-3,980* 3,900-3,950* 3,950-4,000* 3,890-3,900* 4,300-4,330* 4,650-4,730* works 3,460-3,460*	1.03% 0% -0.75% 1.04% -1.15% 0.54% mercial-quality car 0.58%	
Galvanized coil Argentina domestic \$ per tonne ex-wor Fastmarkets MB's assessment of prices w tonne Hot rolled coil Cold rolled coil Galvanized coil Rebar Brazil domestic Fastmarkets MB's assessment of prices w	660-680* rks within Argentina for comm 750-755* 850-860* 1,090-1,170* 850-860*	0.75% ercial-quality carb 0% 0% 0% 0%	05 Apr 19 on steel, \$ per 08 Mar 19 08 Mar 19 08 Mar 19 08 Mar 19	Wire rod (mesh) Sections Plate Hot rolled coil (min 2mm) Cold rolled coil (0.5 - 2 mm) Hot-dip galvanized coil Northern China domestic Fastmarkets MB's assessment of prices in no Chinese origin (Tangshan), yuan per tonne ex Billet	3,900-3,980* 3,900-3,950* 3,950-4,000* 3,890-3,900* 4,300-4,330* 4,650-4,730* works 3,460-3,460* them China for communications of the communication of the	1.03% 0% -0.75% 1.04% -1.15% 0.54% mercial-quality car 0.58%	
Galvanized coil Argentina domestic \$ per tonne ex-wor Fastmarkets MB's assessment of prices w tonne Hot rolled coil Cold rolled coil Galvanized coil Rebar Brazil domestic Fastmarkets MB's assessment of prices w tonne ex-works	660-680* rks within Argentina for comm 750-755* 850-860* 1,090-1,170* 850-860* within Brazil for commercial	0.75% ercial-quality carb 0% 0% 0% 0% 0% 5.62% 3.52%	05 Apr 19 08 Mar 19	Wire rod (mesh) Sections Plate Hot rolled coil (min 2mm) Cold rolled coil (0.5 - 2 mm) Hot-dip galvanized coil Northern China domestic Fastmarkets MB's assessment of prices in no Chinese origin (Tangshan), yuan per tonne ex Billet Fastmarkets MB's assessment of prices in no	3,900-3,980* 3,900-3,950* 3,950-4,000* 3,890-3,900* 4,300-4,330* 4,650-4,730* works 3,460-3,460* them China for communications of the communication of the	1.03% 0% -0.75% 1.04% -1.15% 0.54% mercial-quality car 0.58%	
Galvanized coil Argentina domestic \$ per tonne ex-wor Fastmarkets MB's assessment of prices w tonne Hot rolled coil Cold rolled coil Galvanized coil Rebar Brazil domestic Fastmarkets MB's assessment of prices w tonne ex-works Hot rolled coil	660-680* rks within Argentina for comm 750-755* 850-860* 1,090-1,170* 850-860* within Brazil for commercial	0.75% ercial-quality carb 0% 0% 0% 0% 0% 5.62% 3.52%	05 Apr 19 00 steel, \$ per 08 Mar 19	Wire rod (mesh) Sections Plate Hot rolled coil (min 2mm) Cold rolled coil (0.5 - 2 mm) Hot-dip galvanized coil Northern China domestic Fastmarkets MB's assessment of prices in no Chinese origin (Tangshan), yuan per tonne ex Billet Fastmarkets MB's assessment of prices in no Chinese origin, yuan per tonne ex-warehouse	3,900-3,980* 3,900-3,950* 3,950-4,000* 3,890-3,900* 4,300-4,330* 4,650-4,730* works 3,460-3,460* whem China for comments	1.03% 0% -0.75% 1.04% -1.15% 0.54% mercial-quality car 0.58% mercial-quality car	
Galvanized coil Argentina domestic \$ per tonne ex-wor Fastmarkets MB's assessment of prices w tonne Hot rolled coil Cold rolled coil Galvanized coil Rebar Brazil domestic Fastmarkets MB's assessment of prices w tonne ex-works Hot rolled coil Cold rolled coil Hot dip galvanized coil Fastmarkets MB's assessment of prices w	750-755* 850-860* 1,090-1,170* 850-860* within Brazil for commercial 2,560-2,610* 2,750-2,840* 3,295-3,390*	0.75% ercial-quality carb 0% 0% 0% 0% al-quality carbon s 5.62% 3.52% 1.91%	05 Apr 19 08 Mar 19 08 Apr 19 4 05 Apr 19 4 05 Apr 19	Wire rod (mesh) Sections Plate Hot rolled coil (min 2mm) Cold rolled coil (0.5 - 2 mm) Hot-dip galvanized coil Northern China domestic Fastmarkets MB's assessment of prices in no Chinese origin (Tangshan), yuan per tonne ex Billet Fastmarkets MB's assessment of prices in no Chinese origin, yuan per tonne ex-warehouse Hot rolled coil	3,900-3,980* 3,900-3,950* 3,950-4,000* 3,890-3,900* 4,300-4,330* 4,650-4,730* works 3,460-3,460* whem China for coming	1.03% 0% -0.75% 1.04% -1.15% 0.54% mercial-quality car 0.58% mercial-quality car	
Galvanized coil Argentina domestic \$ per tonne ex-wor Fastmarkets MB's assessment of prices w tonne Hot rolled coil Cold rolled coil Galvanized coil Rebar Brazil domestic Fastmarkets MB's assessment of prices w tonne ex-works Hot rolled coil Cold rolled coil Hot dip galvanized coil	750-755* 850-860* 1,090-1,170* 850-860* within Brazil for commercial 2,560-2,610* 2,750-2,840* 3,295-3,390*	0.75% ercial-quality carb 0% 0% 0% 0% al-quality carbon s 5.62% 3.52% 1.91%	05 Apr 19 08 Mar 19 08 Apr 19 4 05 Apr 19 4 05 Apr 19	Wire rod (mesh) Sections Plate Hot rolled coil (min 2mm) Cold rolled coil (0.5 - 2 mm) Hot-dip galvanized coil Northern China domestic Fastmarkets MB's assessment of prices in no Chinese origin (Tangshan), yuan per tonne ex Billet Fastmarkets MB's assessment of prices in no Chinese origin, yuan per tonne ex-warehouse Hot rolled coil Rebar	3,900-3,980* 3,900-3,950* 3,950-4,000* 3,890-3,900* 4,300-4,330* 4,650-4,730* them China for commodities and the commodities and the commodities are commodities and the commodities and the commodities are commodities are commodities are commodities are commodities are commodities and the commodities are comm	1.03% 0% -0.75% 1.04% -1.15% 0.54% mercial-quality car 0.58% mercial-quality car 0.26% 0.91%	
Galvanized coil Argentina domestic \$ per tonne ex-wor Fastmarkets MB's assessment of prices w tonne Hot rolled coil Cold rolled coil Galvanized coil Rebar Brazil domestic Fastmarkets MB's assessment of prices w tonne ex-works Hot rolled coil Cold rolled coil Hot dip galvanized coil Fastmarkets MB's assessment of prices w	750-755* 850-860* 1,090-1,170* 850-860* within Brazil for commercial 2,560-2,610* 2,750-2,840* 3,295-3,390*	0.75% ercial-quality carb 0% 0% 0% 0% al-quality carbon s 5.62% 3.52% 1.91%	05 Apr 19 08 Mar 19 08 Apr 19 4 05 Apr 19 4 05 Apr 19	Wire rod (mesh) Sections Plate Hot rolled coil (min 2mm) Cold rolled coil (0.5 - 2 mm) Hot-dip galvanized coil Northern China domestic Fastmarkets MB's assessment of prices in no Chinese origin (Tangshan), yuan per tonne ex Billet Fastmarkets MB's assessment of prices in no Chinese origin, yuan per tonne ex-warehouse Hot rolled coil Rebar Southern China domestic	3,900-3,980* 3,900-3,950* 3,950-4,000* 3,890-3,900* 4,300-4,330* 4,650-4,730* them China for commodities and the commodities are commodities and the commodities and the commodities are commodities are commodities and the commodities are commodities are commodities are commodities and the commodities are commodities and the commodities are	1.03% 0% -0.75% 1.04% -1.15% 0.54% mercial-quality car 0.58% mercial-quality car 0.26% 0.91%	
Galvanized coil Argentina domestic \$ per tonne ex-wor Fastmarkets MB's assessment of prices w tonne Hot rolled coil Cold rolled coil Galvanized coil Rebar Brazil domestic Fastmarkets MB's assessment of prices w tonne ex-works Hot rolled coil Cold rolled coil Hot dip galvanized coil Fastmarkets MB's assessment of prices w tonne delivered Rebar	750-755* 850-860* 1,090-1,170* 850-860* 2,560-2,610* 2,750-2,840* 3,295-3,390* within Brazil for commercial	0.75% ercial-quality carb 0% 0% 0% 0% al-quality carbon s 5.62% 1.91% al-quality carbon s	05 Apr 19 08 Mar 19 08 Apr 19 05 Apr 19 05 Apr 19 05 Apr 19 05 Apr 19	Wire rod (mesh) Sections Plate Hot rolled coil (min 2mm) Cold rolled coil (0.5 - 2 mm) Hot-dip galvanized coil Northern China domestic Fastmarkets MB's assessment of prices in no Chinese origin (Tangshan), yuan per tonne ex Billet Fastmarkets MB's assessment of prices in no Chinese origin, yuan per tonne ex-warehouse Hot rolled coil Rebar Southern China domestic Fastmarkets MB's assessment of prices in so	3,900-3,980* 3,900-3,950* 3,950-4,000* 3,890-3,900* 4,300-4,330* 4,650-4,730* them China for commodities and the commodities are commodities and the commodities and the commodities are commodities are commodities and the commodities are commodities are commodities are commodities and the commodities are commodities and the commodities are	1.03% 0% -0.75% 1.04% -1.15% 0.54% mercial-quality car 0.58% mercial-quality car 0.26% 0.91%	
Galvanized coil Argentina domestic \$ per tonne ex-wor Fastmarkets MB's assessment of prices w tonne Hot rolled coil Cold rolled coil Galvanized coil Rebar Brazil domestic Fastmarkets MB's assessment of prices w tonne ex-works Hot rolled coil Cold rolled coil Hot dip galvanized coil Fastmarkets MB's assessment of prices w tonne delivered	750-755* 850-860* 1,090-1,170* 850-860* 2,560-2,610* 2,750-2,840* 3,295-3,390* within Brazil for commercial	0.75% ercial-quality carb 0% 0% 0% 0% al-quality carbon s 5.62% 1.91% al-quality carbon s	05 Apr 19 08 Mar 19 08 Apr 19 05 Apr 19 05 Apr 19 05 Apr 19 05 Apr 19	Wire rod (mesh) Sections Plate Hot rolled coil (min 2mm) Cold rolled coil (0.5 - 2 mm) Hot-dip galvanized coil Northern China domestic Fastmarkets MB's assessment of prices in no Chinese origin (Tangshan), yuan per tonne ex Billet Fastmarkets MB's assessment of prices in no Chinese origin, yuan per tonne ex-warehouse Hot rolled coil Rebar Southern China domestic Fastmarkets MB's assessment of prices in so Chinese origin, yuan per tonne ex-warehouse coil coil response to the co	3,900-3,980* 3,900-3,950* 3,950-4,000* 3,890-3,900* 4,300-4,330* 4,650-4,730* them China for commodities and the commodities are commodities and the commodities and the commodities are commodities are commodities and the commodities are commodities are commodities and the commodities are	1.03% 0% -0.75% 1.04% -1.15% 0.54% mercial-quality car 0.26% 0.91% mercial-quality car	
Galvanized coil Argentina domestic \$ per tonne ex-wor Fastmarkets MB's assessment of prices w tonne Hot rolled coil Cold rolled coil Galvanized coil Rebar Brazil domestic Fastmarkets MB's assessment of prices w tonne ex-works Hot rolled coil Cold rolled coil Hot dip galvanized coil Fastmarkets MB's assessment of prices w tonne delivered Rebar	750-755* 850-860* 1,090-1,170* 850-860* 2,560-2,610* 2,750-2,840* 3,295-3,390* within Brazil for commercial	0.75% ercial-quality carb 0% 0% 0% 0% al-quality carbon s 5.62% 1.91% al-quality carbon s	05 Apr 19 08 Mar 19 08 Apr 19 05 Apr 19 05 Apr 19 05 Apr 19 05 Apr 19	Wire rod (mesh) Sections Plate Hot rolled coil (min 2mm) Cold rolled coil (0.5 - 2 mm) Hot-dip galvanized coil Northern China domestic Fastmarkets MB's assessment of prices in no Chinese origin (Tangshan), yuan per tonne ex Billet Fastmarkets MB's assessment of prices in no Chinese origin, yuan per tonne ex-warehouse Hot rolled coil Rebar Southern China domestic Fastmarkets MB's assessment of prices in so Chinese origin, yuan per tonne ex-warehouse Rebar	3,900-3,980* 3,900-3,950* 3,950-4,000* 3,890-3,900* 4,300-4,330* 4,650-4,730* them China for coming the China for	1.03% 0% -0.75% 1.04% -1.15% 0.54% mercial-quality car 0.58% mercial-quality car 0.26% 0.91% mercial-quality car	
Galvanized coil Argentina domestic \$ per tonne ex-wor Fastmarkets MB's assessment of prices w tonne Hot rolled coil Cold rolled coil Galvanized coil Rebar Brazil domestic Fastmarkets MB's assessment of prices w tonne ex-works Hot rolled coil Cold rolled coil Hot dip galvanized coil Fastmarkets MB's assessment of prices w tonne delivered Rebar	750-755* 850-860* 1,090-1,170* 850-860* within Brazil for commerci 2,560-2,610* 2,750-2,840* 3,295-3,390* within Brazil for commerci 2,550-2,620*	0.75% ercial-quality carb 0% 0% 0% 0% al-quality carbon s 5.62% 3.52% 1.91% al-quality carbon s 0%	05 Apr 19 08 Mar 19 08 Apr 19 \$\int 05 \text{ Apr 19}\$	Wire rod (mesh) Sections Plate Hot rolled coil (min 2mm) Cold rolled coil (0.5 - 2 mm) Hot-dip galvanized coil Northern China domestic Fastmarkets MB's assessment of prices in no Chinese origin (Tangshan), yuan per tonne ex Billet Fastmarkets MB's assessment of prices in no Chinese origin, yuan per tonne ex-warehouse Hot rolled coil Rebar Southern China domestic Fastmarkets MB's assessment of prices in so Chinese origin, yuan per tonne ex-warehouse Rebar Wire rod (mesh)	3,900-3,980* 3,900-3,950* 3,950-4,000* 3,890-3,900* 4,300-4,330* 4,650-4,730* them China for coming the China for	1.03% 0% -0.75% 1.04% -1.15% 0.54% mercial-quality car 0.26% 0.91% mercial-quality car 0.26% 0.91%	
Galvanized coil Argentina domestic \$ per tonne ex-work Fastmarkets MB's assessment of prices work Hot rolled coil Galvanized coil Rebar Brazil domestic Fastmarkets MB's assessment of prices work tonne ex-works Hot rolled coil Cold rolled coil Hot dip galvanized coil Fastmarkets MB's assessment of prices work tonne delivered Rebar CARBON STEEL - NAFTA US imports	750-755* 850-860* 1,090-1,170* 850-860* within Brazil for commercial 2,560-2,610* 2,750-2,840* 3,295-3,390* within Brazil for commercial 2,550-2,620* Price	0.75% ercial-quality carb 0% 0% 0% 0% 0% 5.62% 3.52% 1.91% fal-quality carbon s 0% Change†	05 Apr 19 08 Mar 19 08 Apr 19 \$\int 05 Apr 19\$	Wire rod (mesh) Sections Plate Hot rolled coil (min 2mm) Cold rolled coil (0.5 - 2 mm) Hot-dip galvanized coil Northern China domestic Fastmarkets MB's assessment of prices in no Chinese origin (Tangshan), yuan per tonne ex Billet Fastmarkets MB's assessment of prices in no Chinese origin, yuan per tonne ex-warehouse Hot rolled coil Rebar Southern China domestic Fastmarkets MB's assessment of prices in so Chinese origin, yuan per tonne ex-warehouse Rebar Wire rod (mesh) Sections	3,900-3,980* 3,900-3,950* 3,950-4,000* 3,890-3,900* 4,300-4,330* 4,650-4,730* them China for commodities and the commodities and the commodities and the commodities are commodities and the commodities and the commodities are comm	1.03% 0% -0.75% 1.04% -1.15% 0.54% mercial-quality car 0.26% 0.91% mercial-quality car 0.26% 0.91%	
Galvanized coil Argentina domestic \$ per tonne ex-wor Fastmarkets MB's assessment of prices w tonne Hot rolled coil Galvanized coil Rebar Brazil domestic Fastmarkets MB's assessment of prices w tonne ex-works Hot rolled coil Cold rolled coil Hot dip galvanized coil Fastmarkets MB's assessment of prices w tonne delivered Rebar CARBON STEEL - NAFTA	750-755* 850-860* 1,090-1,170* 850-860* within Brazil for commercial 2,560-2,610* 2,750-2,840* 3,295-3,390* within Brazil for commercial 2,550-2,620* Price	0.75% ercial-quality carb 0% 0% 0% 0% 0% 5.62% 3.52% 1.91% fal-quality carbon s 0% Change†	05 Apr 19 08 Mar 19 08 Apr 19 \$\int 05 Apr 19\$	Wire rod (mesh) Sections Plate Hot rolled coil (min 2mm) Cold rolled coil (0.5 - 2 mm) Hot-dip galvanized coil Northern China domestic Fastmarkets MB's assessment of prices in no Chinese origin (Tangshan), yuan per tonne ex Billet Fastmarkets MB's assessment of prices in no Chinese origin, yuan per tonne ex-warehouse Hot rolled coil Rebar Southern China domestic Fastmarkets MB's assessment of prices in so Chinese origin, yuan per tonne ex-warehouse Rebar Wire rod (mesh) Sections Plate Hot rolled coil (min 2mm)	3,900-3,980* 3,900-3,950* 3,950-4,000* 3,890-3,900* 4,300-4,330* 4,650-4,730* them China for commodities and the second	1.03% 0% -0.75% 1.04% -1.15% 0.54% mercial-quality car 0.26% 0.91% mercial-quality car 0.26% 0.91% 0.247% 0.039%	
Galvanized coil Argentina domestic \$ per tonne ex-wor Fastmarkets MB's assessment of prices work tonne Hot rolled coil Cold rolled coil Galvanized coil Rebar Brazil domestic Fastmarkets MB's assessment of prices work tonne ex-works Hot rolled coil Cold rolled coil Hot dip galvanized coil Fastmarkets MB's assessment of prices work tonne delivered Rebar CARBON STEEL - NAFTA US imports Fastmarkets MB's assessment of prices for the prices of the p	750-755* 850-860* 1,090-1,170* 850-860* within Brazil for commercial 2,560-2,610* 2,750-2,840* 3,295-3,390* within Brazil for commercial 2,550-2,620* Price	0.75% ercial-quality carb 0% 0% 0% 0% 0% 5.62% 3.52% 1.91% fal-quality carbon s 0% Change†	05 Apr 19 08 Mar 19 08 Apr 19 \$\int 05 Apr 19\$	Wire rod (mesh) Sections Plate Hot rolled coil (min 2mm) Cold rolled coil (0.5 - 2 mm) Hot-dip galvanized coil Northern China domestic Fastmarkets MB's assessment of prices in no Chinese origin (Tangshan), yuan per tonne ex Billet Fastmarkets MB's assessment of prices in no Chinese origin, yuan per tonne ex-warehouse Hot rolled coil Rebar Southern China domestic Fastmarkets MB's assessment of prices in so Chinese origin, yuan per tonne ex-warehouse Rebar Wire rod (mesh) Sections Plate	3,900-3,980* 3,900-3,950* 3,950-4,000* 3,890-3,900* 4,300-4,330* 4,650-4,730* them China for coming the China for	1.03% 0% -0.75% 1.04% -1.15% 0.54% mercial-quality car 0.26% 0.91% mercial-quality car 0.26% 0.91% -0.47% -0.12% 0% 2.47% 0.39% -0.11%	



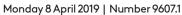
Southoast Asia imports	Price	Change	Assessed	IIS domestic	Price	Change	Assesse
Southeast Asia imports Fastmarkets MB's assessment of prices in Southe	act Acia for comm	norcial quality car	han staal © nar	US domestic Fastmarkets AMM's appraisal of prices within the	o IISA for comm	arcial quality etainle	es stool of LIS o
tonne cfr	astAsia foi comm	ierciai-quality can	boli steel y pel	Canadian origin, \$ per hundredweight, fob	e OSATOI COMINE	Froidi-quality staillies	33 31661 01 03 0
Billet	475-480*	-1.55%	▼ 05 Apr 19	Grade 304 coiled plate	109-109*	3.81%	▲ 11 Mar 1
Slab (Asia/EastAsia)	490-500*	-1.49%	▼ 01 Apr 19	Grade 316 coiled plate	156-156*	3.31%	▲ 11 Mar 1
Hot rolled coil (Vietnam)	540-545*	-0.46%	▼ 01 Apr 19	Grade 304 cold rolled sheet	122-122*	0%	25 Mar 1
Rebar (Singapore)	495-505*	-0.5%	▼ 01 Apr 19	Grade 316L cold rolled sheet	165-165*	0%	25 Mar 1
Wire rod (low carbon)	535-535*	-1.83%	▼ 01 Apr 19	Raw materials index			
Indian exports				EU domestic stainless steel \$ per tonne			
Fastmarkets MB's assessment of Indian mills' pric	es for export of co	mmercial-quality	carbon steel, \$	304 Europe raw materials index	1,317.73*	0.36%	▲ 01 Apr 1
per tonne fob main India port	,	, ,					
Billet	455-460*	1.1%	▲ 05 Apr 19				
Plate (12-40mm)	545-550*	0%	05 Apr 19				
Hot rolled coil (commodity)	540-545*	0%	05 Apr 19	IRON ORE			
Hot-dip galvanized coil	710-715*	0%	05 Apr 19	INON ONE	D.:	Chamas [†]	A
Indian imports			· ·	05% F. B	Price	Change [†]	Assesse
·	tod non Ellorigin	oommoroial au	olity carbon atool	65% Fe Brazilian Index CFR Qingdao (MBIOI-65-BZ-Index) \$/tonne	105*	5.74%	▲ 05 Apr 1
Fastmarkets MB's assessment of prices for import \$ per tonne cfr main India port	tea, non-⊑o ongin	i, commerciai-que	anty carbon steer,	Lump premium CFR Qingdao	100	0.1470	
•	560-565*	0%	05 Apr 19	(MBIOI-LP Index) cents per dmtu	32*	-9.86%	▼ 05 Apr 1
	575-580*	0%	05 Apr 19	Iron ore index (62% Fe)	92.90*	7.02%	 ▲ 05 Apr 1
. ,,	580-585*	0%	05 Apr 19	Iron ore index (62% LA)	95.53*		05,p. 1
, ,			· · ·	58% Fe Iron Ore Index (MBIOI-58) CFR			227477
	595-600*	0%	05 Apr 19	Qingdao on a 58% fe basis Daily Price			
Indian domestic				\$/dry metric tonne	76.84*	6.52%	▲ 05 Apr 1
Fastmarkets MB's assessment of prices within Ind	lia for commercial	-quality carbon st	eel, rupees per	High grade Premium (MBIOI-58P) CFR			
tonne ex-works				Qingdao on a 58% basis low alumina,			
Billet	31,600-31,800*	1.28%	▲ 05 Apr 19	low phosphorous Daily Price \$/dry metric tonne	6*	0%	05 Apr 1
Heavy plate	41,500-42,000*	0%	05 Apr 19	Iron Ore Implied 58% Fe high			00710
Hot rolled coil	40,500-41,000*	0%	05 Apr 19	specification price	82.84*	6.01%	▲ 05Apr1
Cold rolled coil	46,500-47,000*	0%	05 Apr 19	Iron Ore product differential - PBF			
DRI	19,700-19,900*	0.51%	▲ 05 Apr 19	delivered Qingdao, China CFR \$/tonne	-0.88*	0%	05 Apr 1
Hot-dip galvanized coil	50,000-50,500*	0%	05 Apr 19	Iron ore 62% Fe Pilbara Blend Fines			
Rebar	36,200-36,400*	1.97%	▲ 05 Apr 19	(MBIOI-PBF) \$/tonne	92.02*		▲ 05 Apr 1
				Iron Ore 62% Fe China port price index	667*		▲ 05 Apr 1
				Implied 62% Fe China Port Price \$ per tonne	90.96*	9.14%	▲ 05 Apr 1
				Iron ore pellet index cfr Qingdao (65% Fe)	126.13*	-0.11%	▼ 05 Apr 1
STAINLESS STEEL				Iron ore concentrate index cfr			
	Price	Change [†]	Assessed	Qingdao (66% Fe)	104.12*	7.64%	▲ 05 Apr 1
Asia import				Iron ore implied pellet premium CFR Qingdao US\$/tonne	34.64*	-14.97%	▼ 05 Apr 1
\$/tonne cif East Asian port				Iron ore implied pellet premium over	07.07	-14.57 /0	* 00/Apr 1
Grade 304 2mm CR coil 2B	2,030-2,110*	-0.72%	▼ 03 Apr 19	the Fastmarkets MB 65% Fe Brazilian			
Grade 304 hot rolled coil	1,920-1,990*	-0.26%	▼ 03 Apr 19	iron ore index cfr Qingdao US\$/tonne	22.49*	0%	05 Apr 1
China domestic				Iron ore DR-grade pellet premium			
yuan/tonne, in-warehouse				index Middle East reference, \$/dmt	80.5*	5.92%	▲ 29 Mar 1
•	14,400-14,800*	-0.68%	▼ 03 Apr 19	Metal Bulletin Indicator for US\$/%	4.00*	7.4.40/	- 0444
	8,250-8,300*	0%	03 Apr 19	Al MBIOI Al-VIU cfr Qingdao	-4.29*	-7.14%	▼ 01 Apr 1
	0,230-0,300	070	007-рг 10	Metal Bulletin Indicator for US\$/% Fe in iron ore fines cfr Qingdao	1.42*	0.71%	▲ 01 Apr 1
EU domestic				Iron Ore Fines 65% Fe, % Fe value in	1.72	0.7170	o i Api i
2mm 304 cold rolled stainless sheet, €/tonne	005 005+	001	054 40	use cfr Qingdao \$/dry metric tonne	1.71*	1.18%	▲ 01 Apr 1
<u> </u>	925-985*	0%	05 Apr 19	Metal Bulletin Indicator for US\$/%			
, ,	1,423-1,430*	0%	05 Apr 19	Si MBIOI Si-VIU cfr Qingdao	-1.19*	-3.25%	▼ 01 Apr 1
· · · · · · · · · · · · · · · · · · ·	2,210-2,250*	1.36%	▲ 05 Apr 19	Iron Ore Fines 62% Fe, 0.01%			
2mm 316 cold rolled stainless sheet, €/tonne		***		Phosphorous value in use MBIOI Phos-VIU cfr	0.00*	F 000'	• 04 •
· · · · · · · · · · · · · · · · · · ·	1,270-1,320*	0%	05 Apr 19	Qingdao US cent per dry metric tonne	-0.80*	5.26%	▲ 01 Apr 1
· · · · · · · · · · · · · · · · · · ·	2,188-2,197*	0%	05 Apr 19				
304 stainless steel bright bar, €/tonne							
Base price	1,000-1,050*	0%	05 Apr 19				
Alloy surcharge	1,721-1,762*	0%	05 Apr 19				





COKING COAL					Price	Change		Assessed
\$ per metric tonne				Cif Europe stainless € per tonne				
	Price	Change [†]	Assessed	18/8 solids	1,090-1,120*	2.79%	A	05 Apr 19
Premium hard coking coal index cfr		•		18/8 turnings	980-1,010*	2.84%		05 Apr 19
China	199.23*	-0.67%	▼ 05 Apr 19	316 solids	1,590-1,600*	1.92%		05 Apr 19
Hard coking coal index cfr China	185.97*	-0.66%	▼ 05 Apr 19	316 turnings	1,430-1,440*	1.77%	A	05 Apr 19
Premium hard coking coal index fob	205.00*	0.530/	05 4 40	Rotterdam export				
Australia	205.88*		▼ 05 Apr 19	Fastmarkets MB's assessment \$/tonnne fob F	Rotterdam			
Hard coking coal index fob Australia	178.02*	-0.4%	▼ 05 Apr 19	MB index fob Rotterdam HMS 1&2 (80:20)	291.25*	-2.63%	▼	05 Apr 19
China hard coking coal Shanxi spot market domestic delivered yuan/tonne	1,450-1,850*	0%	29 Mar 19	HMS 1&2 (75:25 mix)	284-286*	-1.04%	▼	05 Apr 19
65% CSR coke \$/tonne fob China	300-310*		▼ 02 Apr 19	Shredded	294-295*	-1.17%	▼	05 Apr 19
Low Vol PCI Index \$ per dry metric		******		Turkish import				
tonne cfr Jingtang	139.87*	1.08%	▲ 05 Apr 19	Fastmarkets MB's assessment \$/tonne cfr ma	in Turkish ports			
Low Vol PCI Index \$ per dry metric				MB index cfr Turkey HMS 1&2 (80:20)				
tonne fob DBCT	133.33*	0%	05 Apr 19	(North Europe material)	306.68*	-3.59%		05 Apr 19
FERROUS SCRAP				MB index cfr Turkey HMS 1&2 (80:20)	240.75*	2.050/	_	05 1 2 2 10
	Price	Change [†]	Assessed	(United States material)	310.75*	-3.95%	*	05 Apr 19
UK ferrous scrap domestic	11100	Onlingo	71000000	HMS 1&2 (75:25 mix)	303-305*	-0.98%		05 Apr 19
·	ture to the form			Shredded	321-323*	-1.53%		05 Apr 19
The following is Fastmarket MB's evaluation of within the month listed. Prices may vary accord				Turkish domestic				
conjunction with editorial comment on the Fern		sunation, and snot	ala be read iir	Fastmarkets MB's assessment delivered				
£/tonne	,, ,			Melting scrap from shipbreaking (\$/tonne)	320-325*	-0.77%	•	01 Apr 19
Cut grades				Auto bundle scrap (Turkish lira/tonne)	1,700-1,870*	0%		01 Apr 19
OA plate and structural	160-185*	0%	14 Mar 19	USA export				
1&2 old steel	140-165*	0%	14 Mar 19	Fastmarket AMM ferrous scrap export index \$	/tonne East Coast fo	b New York		
12A/C new production heavy and	110 100	0,0	111110110	HMS 1&2 (80:20)	308.27*	0%		03 Apr 19
shovellable steel	185-210*	0%	14 Mar 19	Shredded	314.40*	0%		03 Apr 19
12D new production heavy and				USA domestic				
shovellable steel	190-215*	0%	14 Mar 19	Fastmarkets AMM Midwest index \$/gross ton	delivered mill			
Bales and cuttings				No1 heavy melting scrap	314.10*	6.8%	•	11 Mar 19
4A new steel bales	190-215*	0%	14 Mar 19	No1 busheling	372.32*	5.75%	A	11 Mar 19
4C new steel bales	180-205*	0%	14 Mar 19	Shredded	340.21*	6.15%	_	11 Mar 19
8A new loose light cuttings	175-205*	0%	14 Mar 19	China domestic				
8B new loose light cuttings	160-190*	0%	14 Mar 19	yuan/tonne delivered mill				
Turnings				Heavy scrap	2,540-2,670*	-2.98%	▼	04 Apr 19
UK inter-merchant 7B heavy steel turnings	120-140*	0%	14 Mar 19		2,040-2,010	-2.5070		04/Apr 13
Cast iron				Taiwan import				
9A/10 heavy and light cast iron	140-165*	0%	14 Mar 19	\$/tonne cfr main port	000 005*	0.040/	_	05.440
9B/C cylinder block scrap	160-185*	0%	14 Mar 19	HMS 1&2 (80:20 mix) (USA material)	290-295*	-3.31%		05 Apr 19
11A cast iron borings	85-105*	0%	14 Mar 19	Vietnam import				
Prices relate to new UK scrap specifications				\$/tonne cfr southern Vietnam				
Please see metalbulletin.com for full explanation	on of price changes			HMS1&2	335-340*	-1.46%	•	05 Apr 19
UK intermerchant weekly price				Germany domestic				
£/tonne				€/tonne composite sales price ex-yard, source	e: BDSV			
5C loose old light	90-110*	0%	05 Apr 19	No E2/8 (new steel scrap)	250.30	2.54%	A	01 Feb 19
UK ferrous scrap export				No E1 (old steel scrap)	224.30	7.22%	A	01 Feb 19
Fastmarkets MB's assessment \$ fob main UK	nort			No E3 (old thick steel scrap)	249.30	4.75%	A	01 Feb 19
HMS 1&2 (80:20 mix)	296-298*	-0.67%	▼ 05 Apr 19	No E40 (shredded steel scrap)	251.30	4.88%	A	01 Feb 19
Shredded	303-305*	0%	05 Apr 19	No E5 (steel turnings)	197	3.14%	A	01 Feb 19
	303-303	0 70	03Api 19	Fastmarkets MB's assessment €/tonne delive	red at mill			
Indian imports				Grade E40 (shredded steel scrap)	270-290	0%		15 Mar 19
Fastmarkets MB's assessment \$/tonnne cfr Nh				No E8 (thin new production steel scrap)	270-290	-0.88%	▼	15 Mar 19
MB index cfr India shredded	334.45*		△ 05 Apr 19	No E3 (old thick scrap)	265-285	0%		15 Mar 19
HMS 1&2 (80:20 mix)	295-315*	0%	05 Apr 19	Italy domestic				
Alloy steel scrap domestic				Fastmarkets MB's assessment €/tonne delive	red at mill			
UK wholesale merchants' stainless (£/tonne)				No E3 (old thick scrap)	270-285	-0.89%	▼	15 Mar 19
18/8 solids	880-930*	2.84%	▲ 05 Apr 19	No E8 (thin new production steel)	285-295	1.75%	A	15 Mar 19
18/8 turnings	750-790*		▲ 05 Apr 19	No E40 (shredded steel scrap)	290-295	0%		15 Mar 19
316 solids	1,300-1,350*	2.71%	▲ 05 Apr 19	, , , , , , , , , , , , , , , , , , , ,				
316 turnings	1,105-1,150*	2.73%	▲ 05 Apr 19					
12-13% Cr solids	190-230*	0%	05 Apr 19					

Source: Assomet





SCRAP SUBSTITUTES			
	Price	Change [†]	Assessed
EU imports \$/tonne			
Pig iron imports cif Italy	360-370*	0%	04 Apr 19
Hot-briquetted iron cfr Italian ports	290-300*	-1.67%	▼ 04 Apr 19
Brazil exports \$/tonne, delivery terms as	stated		
Hot briquetted iron Venezuela	225-225*	0%	05 Apr 19
Pig iron fob Vitorio/Rio Brazil	343-350*	1.02%	▲ 05 Apr 19
Pig iron fob Ponta da Maderia Brazil	362-362*	0%	05 Apr 19
US imports \$/tonne cfr Gulf of Mexico			
Pig iron	365-375*	0%	05 Apr 19
CIS exports \$/tonne fob main port			
Pig iron Baltic Sea	390-390*	0%	04 Apr 19
Pig iron Black Sea	340-350*	0%	04 Apr 19

NON-FERROUS SCRAP EUROPE			
	Price	Change [†]	Assessed
Aluminium			
European free market Fastmarkets MB ass	sessment€/tonne		
Floated frag	1,045-1,090*	-0.47%	▼ 05 Apr 19
Cast	955-975*	-0.52%	▼ 05 Apr 19
Mixed turnings 6%	805-845*	-0.6%	▼ 05 Apr 19
France per 1000kg			
Pure cuttings	1,500-1,520	2.37%	▲ 02 Apr 19
Old rolled	570-600	0%	02 Apr 19
Commercial cast	580-640	0%	02 Apr 19
Source: Lettre d'Information Metaux			
ltaly per 1000kg			
Pure cuttings	1,070-1,100	0.46%	▲ 29 Mar 19
Old mixed scrap	1,480-1,515	-0.33%	▼ 29 Mar 19
Commercial cast	885-940	-1.62%	▼ 29 Mar 19
Source: Assomet			
Copper			
France per 1000kg			
Electro cuttings	5,200-5,250	2.15%	▲ 02 Apr 19
No 1 bright wire	5,000-5,100	2.54%	▲ 02 Apr 19
Mixed (96%)	4,700-4,750	1.29%	▲ 02 Apr 19
Brass plate cuttings 70/30	3,800-3,850	1.32%	▲ 02 Apr 19
Brass turnings	3,250-3,300	1.55%	▲ 02 Apr 19
Mixed brass	3,150-3,200	3.25%	▲ 02 Apr 19
Source: Lettre d'Information Metaux			
ltaly per 1000kg			
Electrolytic dd EN 12861-S-Cu-2	5,415-5,575	2.04%	▲ 29 Mar 19
Enamelled wire EN 12861-S-Cu-3	5,293-5,455	2.09%	▲ 29 Mar 19
New from tubes, strips etc EN 12861-S-Cu-4	5,317-5,545	2.07%	▲ 29 Mar 19
Old from tubes, strips etc 12861-S-Cu-7	5,145-5,315	2.15%	▲ 29 Mar 19
EN12861-S-Cu-Zn-1-A-Cu 63.5%			
EN 12801-5-Cu-Zn-1-A-Cu 03.5%	4,325-4,440	2.34%	▲ 29 Mar 19
Mixed from valves/taps EN 12861-S-Cu-Zn-6	4,325-4,440 3,560-3,890	2.34%	29 Mar 19 ▲ 29 Mar 19

UK NON-FERROUS SCRAP			
	Price	Change [†]	Assessed
Aluminium - actual price			
£pertonne			
Group 1 pure 99% & Litho	1,300-1,350*	0%	03 Apr 19
Commercial pure cuttings	960-1,000*	-0.51%	▼ 03 Apr 19
Clean HE9 extrusions	1,300-1,350*	0%	03 Apr 19
Loose old rolled cuttings	690-720*	0%	03 Apr 19
Baled old rolled	740-770*	0%	03 Apr 19
Commercial cast	780-820*	0%	03 Apr 19
Cast wheels	1,150-1,180*	0%	03 Apr 19
Commercial turnings	565-605*	0%	03 Apr 19
Group 7 turnings	460-490*	0%	03 Apr 19
Fastmarkets MB and LME aluminium scra	ıp discounts		
£pertonne			
Group 1 pure 99% & Litho	86-136*	18.09%	▲ 03 Apr 19
Commercial pure cuttings	436-476*	5.07%	▲ 03 Apr 19
Clean HE9 extrusions	86-136*	18.09%	▲ 03 Apr 19
Loose old rolled cuttings	443-473*	5.05%	▲ 03 Apr 19
Baled old rolled	393-423*	5.7%	▲ 03 Apr 19
Commercial cast	343-383*	6.45%	▲ 03 Apr 19
Cast wheels	-17-13*	-91.67%	▼ 03 Apr 19
Commercial turnings	558-598*	3.96%	▲ 03 Apr 19
Group 7 turnings	673-703*	3.3%	▲ 03 Apr 19
Titanium			
\$/lb cif			
Turnings, unprocessed type 90/6/4 (0.5% Sn max)	1.05-1.15*	0%	03 Apr 19
Turnings, unprocessed 90/6/4 (over 0.5% max 2% Sn)	0.95-1*	0%	03 Apr 19
Copper scrap discount			
cents/lb			
No 2 copper (birch/cliff) imported into China 94-96% cif China	32-38*	12.9%	▲ 25 Mar 19

 † week-on-week change continued >



NON-FERROUS FOUNDRY INGOTS	Price	Changet	Assesse
AL	Price	Change [†]	Assesse
Aluminium UK £/tonne			
Fastmarkets MB free market			
LM24 pressure diecasting ingot	1,360-1,410*	0%	03 Apr 1
LM6/LM25 gravity diecasting ingot	1,680-1,720*	0%	03 Apr 1
NB: prices expressed delivered consume	r works, LM series as	s specified in BS1	1490
Aluminium Europe			
Fastmarkets MB free market			
Duty paid delivered works pressure			
diecasting ingot price (DIN226/A380) - €/tonne	1,430-1,480*	-0.68%	▼ 05 Apr 1
Aluminum US \$/lb delivered Midwest	1,100 1,100	0.0070	7 007.151.1
A380.1 alloy	0.83-0.84*	-0.6%	▼ 04 Apr 1
AFFIMET €/tonne	0.00-0.04	-0.070	Ψ 04/γμ1
AS12	2 520	0.960/	▲ 01 A=-1
AS12 AS12 UN	3,529	-3.9%	▲ 01 Apr 1 ▼ 01 Apr 1
AS12UN AS9 U3	2,465		
	1,840		
ASS U3	2,190	-4.37%	▼ 01 Apr 1
Reflects generally larger traded lots			
VDM €/1000 kg delivered	0.400.0.000	201	4014
DIN 226	2,160-2,260	0%	13 Mar 1
DIN 231	2,240-2,340	0%	13 Mar 1
DIN 311	2,220-2,320	0%	13 Mar 1
Aluminium bronze £/tonne UK			
AB1 ex-works	5,100	0.99%	▲ 02 Apr 1
AB2 ex-works	5,150	0.98%	▲ 02 Apr 1
Source: C.F. Booth Ltd			
Brass UK £/tonne			
SCB3 ex-works	4,220	1.2%	▲ 02 Apr 1
High tensile HTB1 ex-works	4,410	1.15%	▲ 02 Apr 1
Source: C.F. Booth Ltd			
Gunmetal UK £/tonne			
LG2 85/5/5/5 ex-works	4,870	0%	02 Apr 1
LG4 87/7/3/3 ex-works	5,620	0.54%	▲ 02 Apr 1
G11.15 PB ex-works	6,300	0.8%	▲ 02 Apr 1
Source: C.F. Booth Ltd			
Phosphor bronze UK £/tonne			
PB1 ex-works	6,900	0.15%	▲ 02 Apr 1
Source: C.F. Booth Ltd			
Phosphor copper £/tonne			
10% P ex-works	6,150	0.82%	▲ 02 Apr 1
15% P ex-works	6,200	0.81%	02,pr.1
Source: C.F. Booth Ltd	.,		
Zinc alloys UK £/tonne			
Brock Metal Co contract alloy price (delive	ered UK)		
Brock Metal ZL3	2,697	0.56%	▲ 01 Mar 1
Brock Metal ZL5	2,724		▲ 01 Mar 1
DIOCK WOLLI ZEO	2,124	U.JZ /0	UTIVIALI

BASE METALS



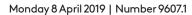
continued >

Monthly averages: March

		Low	High
Aluminium			
Aluminium P1020A, in-warehouse Ro	otterdam		
premium, duty unpaid, spot \$/tonne		83.52	92.67
Aluminium P1020A, in-warehouse Ro duty paid, spot \$/tonne	otterdam	137.22	145.56
Alumina			
Index fob Australia		400.89	
Copper			
US High-grade cathode premium indi \$/tonne	cator,	154.32	166.72
\$/tonne Nickel		104.02	100.72
Free market in warehouse premium	Uncut cathodes	187.5	220
Europe \$/tonne	4x4 cathodes	450	500
	Briquettes	247.5	277.5
 Tin	Dilquelles	241.5	211.0
European free market			
Spot Premium 99.9%, \$/tonne		420	460
Kuala Lumpur (ex-smelter), \$/tonne		21,340	100
(ooo.,, \$7.01110		,	
MINOR METALS			
Antimony			
MB free market Regulus 99.65%,		7 444 44	7 700 00
max Se 50ppm, in warehouse,\$/tonne	9	7,444.44	7,733.33
MMTA Standard grade II, \$/tonne		7,388.89	7,688.89
Bismuth			
MB free market min. 99.99%, tonne lo in warehouse, \$/lb	its,	3.45	3.89
Cadmium			
MB free market		400	440
min 99.95%, in warehouse, cents/lb		133	143
min 99.99%, in warehouse cents/lb		137	146
Cobalt			
MB free market			
Alloy Grade, in warehouse, \$/lb		14.12	15.07
Standard Grade, in warehouse, \$/lb		14.04	14.88
Gallium			
MB free market			,
MB free market, \$/kg		156.33	175.22
Germanium			
Dioxide MB free market min 99.99%,	\$/kg	950	1,150
Metal, Rotterdam, \$/kg		1,350	1,450
Indium			
MB free market ingots, min 99.97%,		200	220
in warehouse, \$/kg		200	220
Magnesium		0.040	0.740
MB free market min 99.8%, \$/tonne China free market min 99.8%, \$/tonne		2,640	2,742
		2,620	2,650

Mercury		Low	High
Mercury MB free market min 99.99%,			
n warehouse, \$/flask		2,400	2,700
elenium			
IB free market min 99.5%			
n warehouse, \$/lb		8.78	10.81
illicon			
Grade 441, min 99% Si in-warehou Rotterdam, €/tonne	se	1,860	1,940
itanium		,	,,
erro-Titanium, 70% (max 4.5% AI)	,		
d/d Europe, \$/kg		5	5.30
PRES & ALLOYS			
		Low	High
Nolybdenum			
ree market in warehouse Europe			
Irummed molybdicoxide \$/lb Mo		12.28	12.44
JS canned molybdic oxide \$/lb Mo		12.40	12.64
erro-molybdenum			
asis 65% min, in-warehouse Rotterdam, \$/kg Mo		28.74	29.13
ungsten			
uropean free market APT, \$/mtu		270.80	281.60
erro-tungsten			
		35.28	36.28
asis 75% W min, \$/kg			
asis 75% W min, \$/kg			
/anadium nin 98%, in-warehouse Rotterdam	,		
/anadium nin 98%, in-warehouse Rotterdam /205, \$/lb	,	15.01	16.05
/anadium nin 98%, in-warehouse Rotterdam /205, \$/lb ferro-vanadium	,	15.01	16.05
anadium 198%, in-warehouse Rotterdam 205, \$/lb erro-vanadium asis 78% min, free delivery duty		15.01	16.05
anadium in 98%, in-warehouse Rotterdam (205, \$/lb erro-vanadium asis 78% min, free delivery duty aid consumer plant, 1st grade We:		15.01	16.05
/anadium nin 98%, in-warehouse Rotterdam /205, \$/lb Ferro-vanadium nasis 78% min, free delivery duty naid consumer plant, 1st grade Wei Europe, \$/kg V			
Anadium nin 98%, in-warehouse Rotterdam (205, \$/lb erro-vanadium asis 78% min, free delivery duty aid consumer plant, 1st grade Wei urope, \$/kg V		64.61	68.11
Anadium nin 98%, in-warehouse Rotterdam (205, \$/lb erro-vanadium asis 78% min, free delivery duty aid consumer plant, 1st grade Wei urope, \$/kg V		64.61	68.11
Vanadium nin 98%, in-warehouse Rotterdam (205, \$/lb Ferro-vanadium asis 78% min, free delivery duty aid consumer plant, 1st grade Westurope, \$/kg V US Free market 70-80%, \$/lb		64.61	68.11
Vanadium nin 98%, in-warehouse Rotterdam /205, \$/lb Ferro-vanadium nasis 78% min, free delivery duty naid consumer plant, 1st grade Wei Europe, \$/kg V US Free market 70-80%, \$/lb		64.61	68.11
Vanadium nin 98%, in-warehouse Rotterdam /205, \$/lb Ferro-vanadium nasis 78% min, free delivery duty naid consumer plant, 1st grade Westurope, \$/kg V US Free market 70-80%, \$/lb		64.61 34.5	68.11
/anadium nin 98%, in-warehouse Rotterdam /205, \$/lb	stern	64.61	68.11
Vanadium nin 98%, in-warehouse Rotterdam (205, \$/lb verro-vanadium asis 78% min, free delivery duty aid consumer plant, 1st grade Wei curope, \$/kg V IS Free market 70-80%, \$/lb VERECIOUS METALS Bold ondon \$/troy oz	stern	64.61 34.5 1,302.29	68.11
Anadium nin 98%, in-warehouse Rotterdam /205, \$/lb erro-vanadium sais 78% min, free delivery duty said consumer plant, 1st grade Wei europe, \$/kg V JS Free market 70-80%, \$/lb PRECIOUS METALS Gold ondon \$/troy oz	Morning Afternoon	64.61 34.5 1,302.29 1,300.90	68.11
Vanadium nin 98%, in-warehouse Rotterdam /205, \$/lb Ferro-vanadium nasis 78% min, free delivery duty naid consumer plant, 1st grade Westurope, \$/kg V US Free market 70-80%, \$/lb	Morning Afternoon Morning	1,302.29 1,300.90 988.77	68.11
Vanadium nin 98%, in-warehouse Rotterdam 1/205, \$/lb Ferro-vanadium lasis 78% min, free delivery duty laid consumer plant, 1st grade Westurope, \$/kg V US Free market 70-80%, \$/lb PRECIOUS METALS Sold London \$/troy oz Jondon £/troy oz	Morning Afternoon Morning Afternoon	1,302.29 1,300.90 988.77 987.88	68.11
lanadium nin 98%, in-warehouse Rotterdam (205, \$/lb erro-vanadium asis 78% min, free delivery duty aid consumer plant, 1st grade Westurope, \$/kg V IS Free market 70-80%, \$/lb PRECIOUS METALS Sold ondon \$/troy oz condon £/troy oz calladium	Morning Afternoon Morning Afternoon	1,302.29 1,300.90 988.77 987.88	68.11
lanadium nin 98%, in-warehouse Rotterdam (205, \$/lb erro-vanadium asis 78% min, free delivery duty aid consumer plant, 1st grade Westurope, \$/kg V IS Free market 70-80%, \$/lb PRECIOUS METALS Sold ondon \$/troy oz condon £/troy oz lalladium forning \$/troy oz	Morning Afternoon Morning Afternoon	1,302.29 1,300.90 988.77 987.88 1,300.90	68.11
Anadium nin 98%, in-warehouse Rotterdam /205, \$/lb Ferro-vanadium nasis 78% min, free delivery duty vaid consumer plant, 1st grade Westurope, \$/kg V JS Free market 70-80%, \$/lb PRECIOUS METALS Sold condon \$/troy oz condon £/troy oz Palladium Aorning \$/troy oz	Morning Afternoon Morning Afternoon	1,302.29 1,300.90 988.77 987.88 1,300.90	68.11
Anadium nin 98%, in-warehouse Rotterdam /205, \$/lb Ferro-vanadium nasis 78% min, free delivery duty naid consumer plant, 1st grade Westurope, \$/kg V JS Free market 70-80%, \$/lb PRECIOUS METALS Sold condon \$/troy oz Anoning \$/troy oz Palladium Morning \$/troy oz Plattinum: per troy oz Afforning \$/troy oz	Morning Afternoon Morning Afternoon	1,302.29 1,300.90 988.77 987.88 1,300.90 1,535.95 1,530.71	68.11
Anadium nin 98%, in-warehouse Rotterdam (205, \$/lb) ferro-vanadium asis 78% min, free delivery duty aid consumer plant, 1st grade Westurope, \$/kg V IS Free market 70-80%, \$/lb PRECIOUS METALS Sold Ondon \$/troy oz ondon £/troy oz flaliadium Anternoon \$/troy oz Platinum: per troy oz dorning \$/troy oz	Morning Afternoon Morning Afternoon	1,302.29 1,300.90 988.77 987.88 1,300.90 1,535.95 1,530.71	68.11
ranadium nin 98%, in-warehouse Rotterdam (205, \$/lb ferro-vanadium asis 78% min, free delivery duty aid consumer plant, 1st grade Westurope, \$/kg V IS Free market 70-80%, \$/lb PRECIOUS METALS Sold ondon \$/troy oz alladium Morning \$/troy oz ferroon \$/troy oz datinum: per troy oz dorning \$/troy oz defernoon \$/troy oz defernoon \$/troy oz defernoon \$/troy oz	Morning Afternoon Morning Afternoon	1,302.29 1,300.90 988.77 987.88 1,300.90 1,535.95 1,530.71	68.11
Anadium nin 98%, in-warehouse Rotterdam /205, \$/lb Ferro-vanadium nasis 78% min, free delivery duty vaid consumer plant, 1st grade Westurope, \$/kg V JS Free market 70-80%, \$/lb PRECIOUS METALS Sold condon \$/troy oz Anoning \$/troy oz Palladium Morning \$/troy oz Vaternoon \$/troy oz Afternoon \$/troy oz Afternoon \$/troy oz Rhodium European free market min 99.9%	Morning Afternoon Morning Afternoon	1,302.29 1,300.90 988.77 987.88 1,300.90 1,535.95 1,530.71 842.76 842.81	68.11
Anadium nin 98%, in-warehouse Rotterdam /205, \$/lb Ferro-vanadium nasis 78% min, free delivery duty naid consumer plant, 1st grade Westurope, \$/kg V JS Free market 70-80%, \$/lb PRECIOUS METALS Sold condon \$/troy oz Palladium Morning \$/troy oz Anternoon \$/troy oz Anterno	Morning Afternoon Morning Afternoon	1,302.29 1,300.90 988.77 987.88 1,300.90 1,535.95 1,530.71	68.11
Anadium nin 98%, in-warehouse Rotterdam /205, \$/lb Ferro-vanadium nasis 78% min, free delivery duty raid consumer plant, 1st grade Westurope, \$/kg V JS Free market 70-80%, \$/lb PRECIOUS METALS Sold condon \$/troy oz Anadium Anorning \$/troy oz Anternoon \$/troy oz Anternoo	Morning Afternoon Morning Afternoon	1,302.29 1,300.90 988.77 987.88 1,300.90 1,535.95 1,530.71 842.76 842.81	68.11
ranadium nin 98%, in-warehouse Rotterdam (205, \$/lb) ferro-vanadium asis 78% min, free delivery duty aid consumer plant, 1st grade Westurope, \$/kg V IS Free market 70-80%, \$/lb PRECIOUS METALS Sold Ondon \$/troy oz ondon £/troy oz ralladium Morning \$/troy oz defternoon \$/troy oz defternoon \$/troy oz strenoon \$/troy oz chorning \$/troy oz defternoon \$/troy oz chorning \$/troy oz ch	Morning Afternoon Morning Afternoon	1,302.29 1,300.90 988.77 987.88 1,300.90 1,535.95 1,530.71 842.76 842.81	68.11
Anadium nin 98%, in-warehouse Rotterdam /205, \$/lb Ferro-vanadium nasis 78% min, free delivery duty naid consumer plant, 1st grade Westurope, \$/kg V JS Free market 70-80%, \$/lb PRECIOUS METALS Sold condon \$/troy oz Palladium Morning \$/troy oz Anternoon \$/troy oz Anterno	Morning Afternoon Morning Afternoon	1,302.29 1,300.90 988.77 987.88 1,300.90 1,535.95 1,530.71 842.76 842.81	68.11

 $\dagger_{week\text{-}on\text{-}week}\,\text{change}$





FOUNDRYINGOTS		
	Low	High
Aluminium		
LM24, £/tonne	1,362.5	1,412.5
LM6/LM25, £/tonne	1,680	1,725
Aluminium Europe €/tonne	1,446	1,502
Phosphor Bronze		
PB1 ex-works, £/tonne	6,965	
Zinc Alloy		
ZL3, £/tonne	2,697	
EXCHANGE RATES (CLOSING RATES)		
\$/£	1.32	
\$/yen	111.15	
\$/€	1.13	
Copyright © 2002-2019 Fastmarkets		
Fastmarkets MB monthly average prices are calculated of the month.	n those price quota	tions formulated during

LONDON METAL EXCHANGE

High, low and average March (21 days)
LME averages are mean of buyers and sellers except for settlement and 3 months sellers.

settlement and 3 months sellers.			March
	Jan-Mar 201	Jan-Mar 2019	
	Low	High	average
	\$	\$	\$
Aluminium (\$)			
Cash	1,775.25	1,922.5	1,871.88
3 months	1,813.5	1,944.25	1,894.88
Settlement	1,775.5	1,923	1,872.24
3 months seller	1,814	1,944.5	1,895.33
Copper Grade A (\$)			
Cash	5,810.75	6,571	6,450.31
3 months	5,836	6,523.75	6,425.56
Settlement	5,811	6,572	6,451.02
3 months seller	5,837	6,524	6,426.19
Copper Grade A (£)			
Settlement	4,508.36	5,000.76	4,897.91
3 months seller	4,506.43	4,952.08	4,856.95
Lead (\$)			
Cash	1,934	2,153.5	2,054.14
3 months	1,949	2,164.5	2,070.92
Settlement	1,934.5	2,154	2,054.57
3 months seller	1,950	2,165	2,071.48
Lead (£)			
Settlement	1,493.96	1,626.25	1,559.93
3 months seller	1,493.72	1,628.19	1,565.64
Nickel (\$)			
Cash	10,437.5	13,607.5	13,056.31
3 months	10,527.5	13,655	13,146.07
Settlement	10,440	13,610	13,060.71
3 months seller	10,530	13,660	13,151.43
Tin (\$)			
Cash	19,495	21,912.5	21,433.45
3 months	19,472.5	21,700	21,343.33
Settlement	19,500	21,925	21,444.29
3 months seller	19,475	21,725	21,358.81

	Jan-Mar 2019		March
	Low	High	average
	\$	\$	\$
Zinc (\$)			
Cash	2,461	2,999.5	2,850.90
3 months	2,395.5	2,915.5	2,811.07
Settlement	2,462	3,000	2,851.40
3 months seller	2,396	2,916	2,811.45
Cobalt(\$)			
Cash	29,500	46,000	30,854.76
3 months	29,500	50,000	30,854.76
Settlement	30,000	47,000	31,333.33
3 months seller	30,000	51,000	31,333.33
Aluminium Alloy (\$)			
Cash	1,375	1,517.5	1,436.79
3 months	1,405	1,525	1,459.05
Settlement	1,380	1,520	1,441.90
3 months seller	1,410	1,530	1,464.29
Nasaa (\$)			
Cash	1,327.5	1,535	1,505.55
3 months	1,375	1,565	1,543.57
Settlement	1,330	1,536	1,507.71
3 months seller	1,380	1,570	1,548.33

LME SETTLEMENT CONVERSION RATES				
\$/£	1.32			
\$/yen	111.19			
\$/€	1.13			